## ITEM No ...9......



REPORT TO: HEALTH AND SOCIAL CARE INTEGRATION JOINT BOARD – 30 AUGUST 2016

- REPORT ON: DUNDEE HEALTH AND SOCIAL CARE PARTNERSHIP PERFORMANCE REPORT
- REPORT BY: CHIEF OFFICER
- REPORT NO: DIJB37-2016

#### 1.0 PURPOSE OF REPORT

The purpose of this report is to update the Integration Joint Board (IJB) on progress in implementing the Partnership's performance framework. The report also brings forward exemplars of sections of the annual and quarterly performance reports for consideration by the IJB, and sets out plans for their continued development.

#### 2.0 RECOMMENDATIONS

It is recommended that the IJB:

- 2.1 Note the progress that has been made in further developing and implementing the performance framework since it was approved by the IJB in February 2016 (attached as Appendix 1).
- 2.2 Consider the proposed approach in Section 4.2 to reporting against the national health and wellbeing outcomes and indicators within the context of an annual performance report.
- 2.3 Note that work is currently being undertaken to improve the availability of data at a locality/neighbourhood level from national partners, including the Scottish Government and NHS National Services Scotland, Information Services Division.
- 2.4 Agree that the Information Team, working with the wider Partnership and under the direction of the proposed Performance and Audit Committee, should continue to develop exemplar formats for other sections of the annual performance report and bring these forward for consideration as they become available.
- 2.5 Consider the proposed approach in Section 4.3 to reporting progress against strategic priorities and shifts within the Partnership Strategic and Commissioning Plan.
- 2.6 Agree that the Information Team, working with the wider Partnership and under the direction of the proposed Performance and Audit Committee, should continue to develop the exemplar approach across all strategic priorities and shifts as the basis for future quarterly performance reports.
- 2.7 Agree that further discussion and development should take place, under the direction of the proposed Performance and Audit Committee, to enable the integration of financial performance and information into the quarterly performance report in the medium-term.

#### 3.0 FINANCIAL IMPLICATIONS

There are additional workload demands being made on the Information Team within the Strategy and Performance Service and the NHS Tayside Business Support Unit related to data collection, analysis and reporting requirements which accompany the integration of health and social care, including annual and quarterly performance reports. Discussion with NHS Tayside and Dundee City Council have been initiated with a view to identifying how they plan to support the increase in demand.

#### 4.0 MAIN TEXT

#### 4.1 **Performance Framework**

- 4.1.1 At the meeting of the IJB on 23 February 2016 the Board approved an outline performance framework and reporting cycle (see report DIJB10-2016). This described a model of data collection, analysis and reporting that would meet statutory requirements, as well as enable the IJB to drive and track performance towards the delivery of the Partnership's vision, strategic priorities and shifts and planned outcomes for the people of Dundee.
- 4.1.2 The Information Team within the Strategy and Performance Service are continuing to work with the wider Partnership, NHS Tayside Business Unit and the Angus and Perth & Kinross Partnerships to develop a suite of local integration indicators and a common reporting platform to support the reporting requirements within the framework.
- 4.1.3 The Team are also progressing arrangements for conducting the local Health and Social Care Experience Survey before the end of 2016/17. This is a replication of the national survey, commissioned by the Scottish Government, which is carried out biennially (last conducted in 2015/16). The survey asks about people's experiences of accessing and using primary care services, as well as aspects of care, support and caring. It provides the data required to report against national health and wellbeing indicators one to nine and supports Partnerships to improve the quality of health and care services in their area.
- 4.1.4 Work is also ongoing to populate the Council's Corporate Performance Management Tool (Covalent) with the national and (draft) local outcomes and indicators, as well as actions from the Strategic and Commissioning Plan. This is a significant administrative task but once complete will allow performance data and information to be gathered, analysed and reported in a format that will be accessible to the IJB, wider Partnership and the public.
- 4.1.5 Proposals regarding the establishment of the Performance and Audit Committee have been considered under a separate report (DIJB36-2016). Following consideration of this report action will be taken as appropriate to establish the Outcomes and Performance Reporting Coordination Group. The Co-ordination Group will support the further development and production of the annual and quarterly performance reports, with the intention that such reports are considered in detail by the proposed Performance and Audit Committee prior to submission to the IJB.

#### 4.2 Annual Performance Report

- 4.2.1 Section 42 of the Public Bodies (Joint Working) (Scotland) Act 2014 states that Integration Authorities must prepare an annual report for each reporting year. The first reporting year being 2016/17. A performance report is described as a report which sets out an assessment of performance in planning and carrying out integration functions, including performance against national outcomes and indicators. It must be published within four months of the end of the reporting year (meaning the first report must be published by 31 July 2017).
- 4.2.2 Guidance published by the Scottish Government in March 2016 ('Guidance for Health and Social Care Integration Partnership Performance Reports') provides further detail regarding the minimum expectations in terms of the required content of performance reports as set out in The Public Bodies (Joint Working) (Content of Performance Reports) (Scotland) Regulations 2014. The Partnership is required to have regard to this guidance in preparing the annual performance report under section 53 of the 2014 Act.

- 4.2.3 The annual performance report must assess the Partnership's performance in relation to:
  - progress against the national health and wellbeing outcomes.
  - the carrying out of the integration functions in accordance with the integration delivery principles.
  - the planning and carrying out of functions in localities.
  - best value in planning and carrying out integration functions.
  - financial planning and performance.
  - actions in response to any scrutiny and inspection of services.
  - actions taken to review the Plan.
- 4.2.4 Whilst the first annual performance report is not required until July 2017, the Information Team has begun the process of developing an appropriate format and approach. In the first instance the Team has focused on developing an exemplar of the section of the annual performance report addressing performance against the national health and wellbeing outcomes based on 2015/16 data (attached as Appendix 2). As well as reporting data against the core suite of national indicators it provides a rationale for local performance.
- 4.2.5 The Regulations require that annual performance reports provide a comparison between the reporting year and the preceding five years (or, where there have been fewer than five preceding reporting years, all preceding reporting years). Therefore the minimum requirement for the first reporting year (2016/17) is to report only data for that year. There is no national template for the presentation of Annual Performance Reports, therefore the Information Team will continue to consult with the wider Partnership, NHS Tayside Business Support Unit and the Angus and Perth & Kinross Partnerships to develop consistent and comparable formats. The Information Team will also consult with the Chief Officer, Chief Finance Officer, proposed Performance and Audit Committee and Outcomes and Performance Report.
- 4.2.6 IJB members will note that the availability of data varies across the national indicators both in relation to geographic focus and reporting years. These variations relate to data sources; for example, the Health and Social Care Experience Survey administered by the Scottish Government (see section 4.1.3 of this report) does not currently collect postcode data and therefore results cannot be reported at a locality or neighbourhood level. The survey has also only been conducted biennially up until 2015/16 so no data is available for 2014/15. In addition, health data provided by NHS National Services Scotland Information Services Division (NSS ISD) is not always provided at locality level. The Information Team will continue to work with national partners to address the availability of locality data.
- 4.2.7 The Information Team plan to continue to develop formats for other sections of the annual performance report in collaboration with the wider Partnership and under the direction of the proposed Performance and Audit Committee. Financial information will also develop to meet the requirements of the regulations in relation to the Annual Performance Report. This report will include financial information on the amount spent on achieving the national health and wellbeing outcomes and the amount spent on care groups, localities and service type. In addition, partnerships are required to publish an Annual Financial Statement on the resources that they plan to spend in implementing their Strategic and Commissioning Plan and shown against these same categories. Further consideration will also be given to requirements to report on aspects of clinical and care governance

#### 4.3 Quarterly Performance Reports

- 4.3.1 At the meeting of the IJB on 23 February 2016 the Board agreed that the annual report will be supported by quarterly performance reports. There was agreement that quarterly reports should:
  - Compare data with any previous quarters for that financial year, as well as the same quarter during the previous financial year.
  - Present data at whole population, care group, LCPP and neighbourhood level, where possible.
- 4.3.2 In February an illustrative example was provided to the IJB of how data from across the three levels of the local performance framework will be used to assure the IJB that the Partnership is making progress in terms of the strategic shifts contained within the Strategic and

Commissioning Plan. This approach has been further developed to provide an exemplar of the proposed approach to reporting progress towards the strategic shifts within the Partnership Strategic and Commissioning Plan on a quarterly basis (attached as Appendix 3).

- 4.3.3 The Information Team plan to continue to develop this format across all strategic shifts, as well as to consider other aspects of performance that should be addressed within quarterly performance reports, such as progress in implementing the actions identified within the Strategic and Commissioning plan.
- 4.3.4 The quarterly performance report is organised under strategic priorities and strategic shifts as reported in the Strategic and Commissioning Plan. The quarterly report uses one example of a strategic priority and organises draft outcomes and indicators under each corresponding strategic shift. Upon compiling the quarterly report it became apparent that the level and breadth of information which is necessary to fully measure each strategic shift means that the quarterly performance report will be very lengthy.
- 4.3.5 IJB members should note that the availability of data for quarterly reports is similarly affected by the issues set out in section 4.2.6 of this report.
- 4.3.6 The NHS Tayside Business Support Team has agreed to consider the production of admissions and discharge data at locality level, which would be extracted using QlikView. The Business Support Unit has agreed to respond regarding the feasibility of producing this data by mid August.
- 4.3.7 Financial monitoring reports will be presented to the IJB throughout the financial year as an essential part of financial governance. While this will initially focus on a cost centre/service basis, as the budget evolves this will also reflect the shifts in resources required to support the delivery of the IJB's Strategic and Commissioning Plan. Further consideration requires to be given to integrating financial performance data and clinical and care governance data into quarterly performance reports in line with the performance framework agreed by the IJB in February.

#### 4.4 Multi-Tiered Performance Reporting

4.4.1 There are a number of options for performance reporting which the IJB is asked to consider:

#### **Exceptions Report**

This would be an extract of the full quarterly performance report and would detail top achievements and challenges for the quarter. The proposed Performance and Audit Committee would receive a performance report quarterly and this would be either a full report or a more in depth themed report which may incorporate two or three strategic priorities per report.

#### National Quality Outcome Indicators

The IJB may be satisfied that the Performance and Audit Committee can fully scrutinise the quarterly performance reports. In which case, the IJB may wish to receive the (statutory) annual performance report and on a quarterly basis the IJB may wish to receive the national outcome indicators reported quarterly and at a locality level where possible.

4.4.2 Once the proposed Performance and Audit Committee arrangements are finalised it will become clearer as to which option would be most beneficial. The IJB is requested to consider these options and discuss any further reporting structures that would assist them to fully understand performance against Strategic Priorities, Strategic Shifts and National and Local Outcome Indicators.

#### 5.0 POLICY IMPLICATIONS

This report has been screened for any policy implications in respect of Equality Impact Assessment and Risk Management. No major issues have been identified.

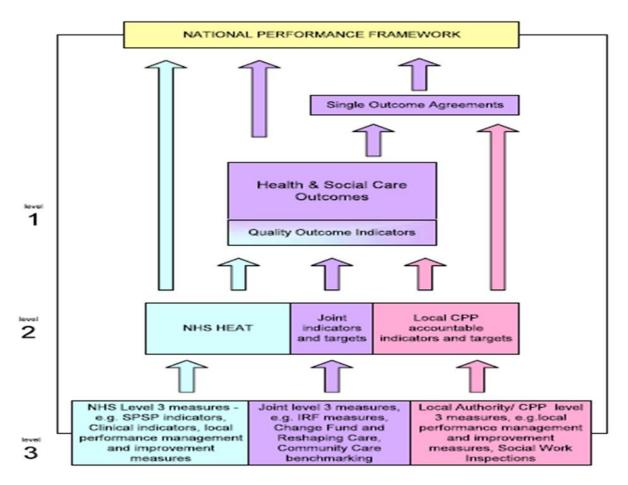
#### 6.0 CONSULTATIONS

The Chief Finance Officer and the Clerk were consulted in the preparation of this report.

## 7.0 BACKGROUND PAPERS

None.

David W Lynch Chief Officer DATE: 9 August 2016



#### Health and Social Care Quality Improvement Framework

#### a) Level 1

High level outcomes used to drive health and social care quality. These are now represented by the nine National Health and Wellbeing Outcomes and the core suite of 23 statutory integration indicators referred to in Section 4 of this Plan.

#### b) Level 2

Publicly accountable indicators and targets for Health Boards, Community Planning Partnerships and Health and Social Care Partnerships/Integration Authorities used to drive short to medium term improvement and agreed to impact significantly and positively on the Level 1 outcomes.

#### c) Level 3

Extensive range of indicators/measures used for local improvement and performance management, including core sets of specific indicators for national programmes. This will also include information from self-evaluation and external scrutiny activity.

Appendix 2



# **Dundee Health and Social Care Partnership**

Performance Report 2015/16

## National Outcome 1 - Healthier Living

People are able to look after and improve their own health and wellbeing and live in good health for longer.

AND

## National Outcome 5 – Reduce Health Inequalities

Health and Social Care Services contribute to reducing health inequalities

The data and narrative for National Outcomes 1 and 5 are the same therefore these outcomes have been presented together.

(National Outcome 5 also links to National Indicator 9 – % of adults supported at home who agree they felt safe, however the data for National Indicator 9 is presented under National Outcome 7)

National Indicator 2: possible	% of adults supported at home	e who agree they are sup	ported to live as independently as		
poonie	2013/14	2015/16	Direction of Travel		
Dundee	94.2%	93.9%	maintained within 5%		
Scotland	93.9%	92.9%	maintained within 5%		
Highest Dundee	99.1%	98.3%			
-	Grove (113)*	Muirhead (115)**			
Lowest Dundee	85.4%	86.5%			
	Whitfield (96 )*	Lochee (109)			
What we have	*Total number of responde				
achieved to date	** Further discussion to tal	ke place regarding the incl	usion of Muirhead		
	<ul> <li>Stroke Life Style Self Management Course materials developed and 2 cohorts of training progressed. Peer support introduced as part of this package.</li> <li>Model of support for young adults at risk of homelessness developed. 122 referrals received with good outcomes which included; 70 young people remaining at home through conflict resolution, 52 supported to alternative safe accommodation and 93 achieving or maintaining vocational placements.</li> <li>Community Companionship project has recruited 14 volunteers and received 45 referrals. Applicants are also signposted to other agencies. Participants reported reduction in social isolation and improved physical health, wellbeing, confidence and independence.</li> </ul>				
	<ul> <li>Expanded the Small Grants Fund to support local organisations to develop community resources and held a range of community surgeries to promote the fund and follow up or initial enquiries. This fund is managed through the Third Sector and awarded funds to 42 projects including exercise equipment, arts and crafts resources, developed a Muslim Eld group, intergenerational groups and educational community projects. One new club, Roll and a Bowl attracts 40 – 50 people per session and provides nutritional meals to those w attend as well as reducing social isolation.</li> <li>Expanded the STEP Community Capacity project to approximately 200 adults. Project</li> </ul>				
	participants enjoyed the pr management. It has had po Purchased universal trainin	ogrammes and increased ositive results for both the	ve and outcomes data identified that wellbeing, confidence and self care individuals and their family/carers. nagement of malnutrition in the		
	community. Dundee Healthy Living initiatives work with individuals living in more deprived areas of the				

City to identify issues impacting on their health and works with communities to develop and implement interventions to address these. Examples of activities include accredited cooking skills and health issues in the community courses, volunteer led walking programme, training sessions such as First Aid, Heartstart and FAST, and community based health checks and relaxation sessions. In 2014/15, the DHLI offered over 70 activities per week with over 5,000 contacts from individuals. In addition the DHLI supports local groups to become formally constituted and gain independent funding for activities.
Sources of Support (SOS) social prescribing scheme is part of Dundee's Equally Well initiative and operates in 4 General Practices in the City. The scheme is funded through NHS Tayside and the Scottish Government national link worker and links patients from General practice with sources of support within the community. It provides GPs with a non-medical referral option that can operate alongside existing treatments to improve health and well-being. Three SOS link workers support patients with poor mental health and wellbeing to identify the causes and consequences of their condition and access a wide range of services and activities that can help.
Keep Well uses anticipatory health checks to engage those falling within targeted populations who are at higher risk of health inequalities. The targeted population includes, those aged between 40-64 who live within defined postcode areas, (i.e. those who live in the 20% most deprived postcodes according to SIMD), and those who fall within a number of vulnerable groups including carers, offenders, the BME population, those who are homeless, gypsy/travellers, and those who have a substance misuse issue (drugs or alcohol). A wide range of partners, in general practice and the third sector, as well as within NHS, are involved in engaging individuals from these key groups, and in supporting individuals with a wide range of health, lifestyle and social issues after the health check. Evaluation demonstrates that this range of medical interventions, ongoing support and lifestyle changes are having an impact. Keep Well may be contributing to the considerable reductions being seen in admissions to hospital where Coronary Heart Disease is identified as the main diagnosis. There has been a similar decrease in the number of occupied bed days where Coronary Heart Disease is the main diagnosis. Qualitative evaluation demonstrates the positive impact this approach has on individuals. Equally partners have recognised the benefits they see both for their service and their clients.
A Partnership Suicide Prevention Steering Group has been established. A training programme has been developed for the coming year, which key staff have been trained to deliver. A local Choose Life Co-ordinator has been recruited.
Review existing health inequalities focussed work to:
Ensure that they are targeting health inequalities effectively.
Identify areas of commonality and uniqueness.
Develop an integrated service delivery model with appropriate care and clinical governance support frameworks.
Clearly identify priorities.
Clearly identify any remaining gaps in service delivery and develop proposals for how these gaps can be met.
Support services to identify areas where take up of health initiatives are low and support approaches to improve access and take-up.
Provide leadership, expertise, knowledge and skills around suicide prevention. Work towards creating suicide safer communities where people will be more confident to support those at risk of suicide. To achieve this we will offer relevant suicide prevention training.

	Pilot a community based support model for prevention of suicide
	Support and encourage staff across the Partnership to adopt a social prescribing approach to support individuals.
Data Source	Health and Care Experience Survey

	: Emergency Admission Rate (per 100,	ooo heobie aged To+)	
	2014/15	2015/16	Direction of Travel
Dundee	11,535	11,631	<mark>maintained within 5%</mark>
Tayside	10,489	10,806	<mark>maintained within 5%</mark>
Rate per 100,000 people aged 18+	Emergency Admissi 14,000 12,000 - 10,000 - 8,000 - 4,000 - 2,000 - 0	on Rate Dundee — Tayside	
₩ What we have achieved to date	2014/15 2015/16 201 In order to reduce admissions and to following improvements, have been		endently at home, the
	<ul> <li>aligned to GP clusters and s</li> <li>Enhanced the nursing input further development of the</li> <li>Reviewed and consolidated</li> </ul>	f the Enhanced Community Sup supports those most at risk of a t to homeless people and hard Parish Nurse approach. Tested existing health inequalities wo	admission. to reach people through a d a peer volunteer model. ork to identify priorities
	<ul> <li>aligned to GP clusters and s</li> <li>Enhanced the nursing input further development of the</li> <li>Reviewed and consolidated and explored how this will established the Health Inec a Health Inequalities Comm well community team healt consider wider health issue</li> </ul>	supports those most at risk of a to homeless people and hard e Parish Nurse approach. Tested	admission. to reach people through a d a peer volunteer model. ork to identify priorities . From this we have up and we are developing ments include 875 Keep eferrals from TSMS to g network meeting across
What we plan to do	<ul> <li>aligned to GP clusters and s</li> <li>Enhanced the nursing input further development of the</li> <li>Reviewed and consolidated and explored how this will established the Health Inec a Health Inequalities Comm well community team healt consider wider health issue</li> </ul>	supports those most at risk of a to homeless people and hard e Parish Nurse approach. Tested l existing health inequalities we be addressed at a locality basis jualities Strategic Planning Grou hissioning Statement. Improver th checks, improved links and re s, hosting health and wellbeing	admission. to reach people through a d a peer volunteer model. ork to identify priorities . From this we have up and we are developing ments include 875 Keep eferrals from TSMS to g network meeting across
What we plan to do	<ul> <li>aligned to GP clusters and s</li> <li>Enhanced the nursing input further development of the</li> <li>Reviewed and consolidated and explored how this will established the Health Inec a Health Inequalities Comm well community team healt consider wider health issue the city to support targeted</li> </ul>	supports those most at risk of a to homeless people and hard e Parish Nurse approach. Tested l existing health inequalities wo be addressed at a locality basis jualities Strategic Planning Grou- hissioning Statement. Improver th checks, improved links and r is, hosting health and wellbeing d outreach through the equally Rehabilitation services. e current Learning Disability act diate forms of care such as ste	admission. to reach people through a d a peer volunteer model. ork to identify priorities . From this we have up and we are developing ments include 875 Keep eferrals from TSMS to g network meeting across well programme.

National Indicator 13: Rate of emergency bed days for adults (per 100,000 people aged 18+)			
	2014/15 2015/16 Direction of Travel		
Dundee	96,971	99,918	maintained within 5%

What we have achieved to date       Remodelled the COPD Discharge Service to support more adults discharged from hospital. (80% seen with 5 days of discharge/83% seen within 4 days of referral). 65% received additional support to meet their clinical needs, and data suggest that there is a reduction in re-admission rates (exacerbation of COPD). Introduced Healthcare Support Workers to free up nurse time.         Expanded the Enhanced Community Support, including the testing of multidisciplinary assessment meetings at GP Practice level; and the further roll out of the model to additional support to meet their clinical needs, and data suggest that there is a reduction in re-admission rates (exacerbation of COPD). Introduced Healthcare Support Workers to free up nurse time.         Expanded the Enhanced Community Support, including the testing of multidisciplinary assessment meetings at GP Practice level; and the further roll out of the model to additional spractices across the 4 cluster areas. Introduced locality nore role in each locality to coordinate assessments and reviews and support anticipatory care planning and carer assessments. Demonstrated reduced length of hospital stay and emergency admissions through the initial test site, reduced waiting times for comprehensive geriatric assessments and a fails assessment, increased diagnostics through day hospital sessions. The work has supported MIE Consultant Teams linked to GP practices         Developed set pown hose swithin a local authority adult care respite unit to support transition from the Acquired Brain linjury Unit. Testing project with two patients.         Step Down (Gourdie Pace) – testing of a step down housing model to support early, safe discharge from hospital. This support enables adults awaiting specialitor adapted housing to move from a hospital stitting white awaiting allocation of a new home. The mo	Tayside	90,430	90,430 94,005 maintained within 5			
with the provided of the control of the provided of the provide		Rate of emergency bed days for adults				
achieved to date       (80% seen with 5 days of discharge/83% seen within 4 days of referral). 55% received additional support to meet their clinical needs, and data suggest that there is a reduction in re-admission rates (exacerbation of COPD). Introduced Healthcare Support Workers to free up nurse time.         Expanded the Enhanced Community Support, including the testing of multidisciplinary assessment meetings at GP Practice level; and the further roll out of the model to additional practices across the 4 cluster areas. Introduced a locality nurse role in each locality to coordinate assessments and reviews and support anticipatory care planning and carer assessments. Demonstrated reduced length of hospital stay and emergency admissions through the initial test site, reduced waiting times for comprehensive geriatric assessments and a falls assessment, increased diagnostics through day hospital sessions. The work has supported MfE Consultant Teams linked to GP practices         Developed step down beds within a local authority adult care respite unit to support transition from the Acquired Brain Injury Unit. Testing project with two patients.         Step Down (Gourdie Place) – testing of a step down housing model to support early, safe discharge from hospital. This support enables adults awaiting specialist or adapted housing to move from a hospital. This support anslve adults awaiting specialist or adapted housing to move from a hospital setting while awaiting allocation of a new home. The model commence in this financial year.         Introduced medication reviews and employed a pharmacy technician as part of the social care enablement teams.       Invested in resources which support assessment for 24 hour care taking place at home or home like settings.         Reviewed patient pathways between Carseview and the community.	120,0 100,0 80,0 60,0 40,0 20,0	000 - 000 - 000 - 000 - 000 - 000 -				
What we plan to doSupport more people to be assessed at home rather than in hospital by completing and evaluating the 'Moving Assessment into the Community' project for older people and resource the proposed change.Expand the 'Moving Assessment into the Community' project to specialist areas and test pathways.Further develop discharge planning arrangements for adults with mental ill-health, physical disability and acquired brain injury		<ul> <li>(80% seen with 5 days of discharge/83% seen within 4 days of referral). 65% received additional support to meet their clinical needs, and data suggest that there is a reduction in re-admission rates (exacerbation of COPD). Introduced Healthcare Support Workers to free up nurse time.</li> <li>Expanded the Enhanced Community Support, including the testing of multidisciplinary assessment meetings at GP Practice level; and the further roll out of the model to additional practices across the 4 cluster areas. Introduced a locality nurse role in each locality to coordinate assessments and reviews and support anticipatory care planning and carer assessments. Demonstrated reduced length of hospital stay and emergency admissions through the initial test site, reduced waiting times for comprehensive geriatric assessments and a falls assessment, increased diagnostics through day hospital sessions. The work has supported MfE Consultant Teams linked to GP practices</li> <li>Developed step down beds within a local authority adult care respite unit to support transition from the Acquired Brain Injury Unit. Testing project with two patients.</li> <li>Step Down (Gourdie Place) – testing of a step down housing model to support early, safe discharge from hospital. This support enables adults awaiting specialist or adapted housing to move from a hospital setting while awaiting allocation of a new home. The model commenced part year and has been in use. Two further step down housing options to commence in this financial year.</li> <li>Introduced medication reviews and employed a pharmacy technician as part of the social care enablement teams.</li> <li>Invested in resources which support assessment for 24 hour care taking place at home or</li> </ul>				
pathways. Further develop discharge planning arrangements for adults with mental ill-health, physical disability and acquired brain injury	•	Support more pevaluating the	people to be assessed at home rath 'Moving Assessment into the Comr	ner than in hospital by completing and		
disability and acquired brain injury		-	oving Assessment into the Commu	nity' project to specialist areas and test		
Data Source ISD Linked Catalogue		disability and a	cquired brain injury	s for adults with mental ill-health, physical		

## National Outcome 2 – Independent Living

People, including those with disabilities, long term conditions, or who are frail are able to live, as far as reasonably practicable, independently and at home or in a homely setting in the community

(National Indicator 12 – Emergency Admission Rate also links to National Outcome 2, however the data is presented under National Outcome 1)

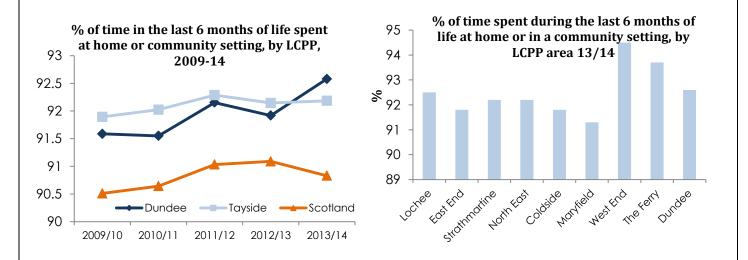
possible	2: % of adults supported at home	e who agree they are supported	to live as independently as		
	2013/14	2015/16	Direction of Travel		
Dundee	85%	88%	maintained within 5%		
Scotland	84%	84%	maintained within 5%		
Highest Dundee	100%	100%			
	Coldside (10), Taybank 2 (11),	Grove (11), Taybank (6),			
	Hillbank (13), Lochee (6),	Ryehill (7), Terra Nova (13),			
	Nethergate (6)*	Ancrum (8)*			
Lowest Dundee	50%	67%			
	Stobswell (4)*	Muirhead (6)* and **			
What we have	*Total number of respondents i				
achieved to date	** Discussion to take place rega	rding the inclusion of Muirhead			
	There are a number of services measurement:	and supports currently available	which support this		
	The enablement service is a reh				
	discharged from hospital. Service users are assessed at the beginning and end of the service. The % of people who require reduced homecare following enablement is high (77%).				
	We are looking to review the profile of our workforce. This is being supported by reorganising				
	teams and realigning them around localities. The Introduction of a driving team has improved support across the city as this team can move around the city as required.				
	Retendering of Care at Home services, aligned with localities, has recently concluded.				
	There is now a social care input into the Enhanced Community Support Team in order to support people at an early stage.				
	Service improvement and design is focusing on innovative and preventative models of care and support. Examples are the Enablement and Enhanced Community Support Teams.				
	Welfare Reform Support and Connect Team provided support to service users and members of the public to manage and mitigate the impact of welfare reform.				
	Volunteer Social Prescribing expanded to support service users to connect and engage in local community services. Success stories demonstrated improved health and wellbeing, reduced social isolation and a reduction in reliance on statutory services and supports and improved life chances.				
	-	ed as one of two pilot sites for So unding, and a number of commu			
	Key pieces of work carried out locally include:				
		f a mobile device application aterials to signpost individua			

supports         o       Development of a welfare reform Learn-Pro e-learning module for staff         o       Improved links with the CONNECT team         o       Welfare Rights advice service located within several GP surgeries in the City to support both the GP Practice team and vulnerable patients to maximise their incomes.         o       Development of a financial inclusion triage service within the Ninewells Concourse         o       Fit for Work and Working Health Services both continue to provide support for the working age population who are in work but have health issues impacting on their ability to work, including those who may have short term absence, to support them back to work         What we plan to do       We will continue to review the models of care and support and increase the number of alternatives to traditional homecare such as Housing with Care and more preventative measures which enable people to remain at home for longer.         Self Directed Support will continue to encourage alternatives to traditional homecare services and work will continue to develop a market place to support social enterprise and self-employed carers in order to improve choice to people when using all Self Directed Support options.         Remodel Housing Support services to ensure equity of access based on need.         Implement the proposals for accommodation with care for adults in line with the Strategic Housing Investment Plan.         Implement relevant key actions and commitments linked to the outcomes detailed in the Dundee
<ul> <li>Improved links with the CONNECT team</li> <li>Welfare Rights advice service located within several GP surgeries in the City to support both the GP Practice team and vulnerable patients to maximise their incomes.</li> <li>Development of a financial inclusion triage service within the Ninewells Concourse</li> <li>Fit for Work and Working Health Services both continue to provide support for the working age population who are in work but have health issues impacting on their ability to work, including those who may have short term absence, to support them back to work</li> <li>What we plan to do</li> <li>We will continue to review the models of care and support and increase the number of alternatives to traditional homecare such as Housing with Care and more preventative measures which enable people to remain at home for longer.</li> <li>Self Directed Support will continue to encourage alternatives to traditional homecare services and work will continue to develop a market place to support social enterprise and self-employed carers in order to improve choice to people when using all Self Directed Support options.</li> <li>Remodel Housing Support services to ensure equity of access based on need.</li> <li>Implement the proposals for accommodation with care for adults in line with the Strategic Housing Investment Plan.</li> </ul>
<ul> <li>Welfare Rights advice service located within several GP surgeries in the City to support both the GP Practice team and vulnerable patients to maximise their incomes.</li> <li>Development of a financial inclusion triage service within the Ninewells Concourse</li> <li>Fit for Work and Working Health Services both continue to provide support for the working age population who are in work but have health issues impacting on their ability to work, including those who may have short term absence, to support them back to work</li> <li>What we plan to do</li> <li>We will continue to review the models of care and support and increase the number of alternatives to traditional homecare such as Housing with Care and more preventative measures which enable people to remain at home for longer.</li> <li>Self Directed Support will continue to encourage alternatives to traditional homecare services and work will continue to develop a market place to support social enterprise and self-employed carers in order to improve choice to people when using all Self Directed Support options.</li> <li>Remodel Housing Support services to ensure equity of access based on need.</li> <li>Implement the proposals for accommodation with care for adults in line with the Strategic Housing Investment Plan.</li> </ul>
support both the GP Practice team and vulnerable patients to maximise their incomes.oDevelopment of a financial inclusion triage service within the Ninewells ConcourseoFit for Work and Working Health Services both continue to provide support for the working age population who are in work but have health issues impacting on their ability to work, including those who may have short term absence, to support them back to workWhat we plan to doWe will continue to review the models of care and support and increase the number of alternatives to traditional homecare such as Housing with Care and more preventative measures which enable people to remain at home for longer.Self Directed Support will continue to develop a market place to support social enterprise and self-employed carers in order to improve choice to people when using all Self Directed Support options. Remodel Housing Support services to ensure equity of access based on need. Implement the proposals for accommodation with care for adults in line with the Strategic Housing Investment Plan.
<ul> <li>incomes.</li> <li>Development of a financial inclusion triage service within the Ninewells Concourse</li> <li>Fit for Work and Working Health Services both continue to provide support for the working age population who are in work but have health issues impacting on their ability to work, including those who may have short term absence, to support them back to work</li> <li>What we plan to do</li> <li>We will continue to review the models of care and support and increase the number of alternatives to traditional homecare such as Housing with Care and more preventative measures which enable people to remain at home for longer.</li> <li>Self Directed Support will continue to develop a market place to support social enterprise and self-employed carers in order to improve choice to people when using all Self Directed Support options.</li> <li>Remodel Housing Support services to ensure equity of access based on need.</li> <li>Implement the proposals for accommodation with care for adults in line with the Strategic Housing Investment Plan.</li> </ul>
<ul> <li>Development of a financial inclusion triage service within the Ninewells Concourse</li> <li>Fit for Work and Working Health Services both continue to provide support for the working age population who are in work but have health issues impacting on their ability to work, including those who may have short term absence, to support them back to work</li> <li>What we plan to do</li> <li>We will continue to review the models of care and support and increase the number of alternatives to traditional homecare such as Housing with Care and more preventative measures which enable people to remain at home for longer.</li> <li>Self Directed Support will continue to develop a market place to support social enterprise and self-employed carers in order to improve choice to people when using all Self Directed Support options.</li> <li>Remodel Housing Support services to ensure equity of access based on need.</li> <li>Implement the proposals for accommodation with care for adults in line with the Strategic Housing Investment Plan.</li> </ul>
Concourse• Fit for Work and Working Health Services both continue to provide support for the working age population who are in work but have health issues impacting on their ability to work, including those who may have short term absence, to support them back to workWhat we plan to doWe will continue to review the models of care and support and increase the number of alternatives to traditional homecare such as Housing with Care and more preventative measures which enable people to remain at home for longer.Self Directed Support will continue to encourage alternatives to traditional homecare services and work will continue to develop a market place to support social enterprise and self-employed carers in order to improve choice to people when using all Self Directed Support options. Remodel Housing Support services to ensure equity of access based on need. Implement the proposals for accommodation with care for adults in line with the Strategic Housing Investment Plan.
the working age population who are in work but have health issues impacting on their ability to work, including those who may have short term absence, to support them back to workWhat we plan to doWe will continue to review the models of care and support and increase the number of alternatives to traditional homecare such as Housing with Care and more preventative measures which enable people to remain at home for longer.Self Directed Support will continue to develop a market place to support social enterprise and self-employed carers in order to improve choice to people when using all Self Directed Support options. Remodel Housing Support services to ensure equity of access based on need. Implement the proposals for accommodation with care for adults in line with the Strategic Housing Investment Plan.
their ability to work, including those who may have short term absence, to support them back to workWhat we plan to doWe will continue to review the models of care and support and increase the number of alternatives to traditional homecare such as Housing with Care and more preventative measures which enable people to remain at home for longer.Self Directed Support will continue to encourage alternatives to traditional homecare services and work will continue to develop a market place to support social enterprise and self-employed carers in order to improve choice to people when using all Self Directed Support options. Remodel Housing Support services to ensure equity of access based on need. Implement the proposals for accommodation with care for adults in line with the Strategic Housing Investment Plan.
Support them back to workWhat we plan to doWe will continue to review the models of care and support and increase the number of alternatives to traditional homecare such as Housing with Care and more preventative measures which enable people to remain at home for longer.Self Directed Support will continue to encourage alternatives to traditional homecare services and work will continue to develop a market place to support social enterprise and self-employed carers in order to improve choice to people when using all Self Directed Support options. Remodel Housing Support services to ensure equity of access based on need. Implement the proposals for accommodation with care for adults in line with the Strategic Housing Investment Plan.
What we plan to doWe will continue to review the models of care and support and increase the number of alternatives to traditional homecare such as Housing with Care and more preventative measures which enable people to remain at home for longer.Self Directed Support will continue to encourage alternatives to traditional homecare services and work will continue to develop a market place to support social enterprise and self-employed carers in order to improve choice to people when using all Self Directed Support options.Remodel Housing Support services to ensure equity of access based on need. Implement the proposals for accommodation with care for adults in line with the Strategic Housing Investment Plan.
doalternatives to traditional homecare such as Housing with Care and more preventative measures which enable people to remain at home for longer.Self Directed Support will continue to encourage alternatives to traditional homecare services and work will continue to develop a market place to support social enterprise and self-employed carers in order to improve choice to people when using all Self Directed Support options.Remodel Housing Support services to ensure equity of access based on need.Implement the proposals for accommodation with care for adults in line with the Strategic Housing Investment Plan.
doalternatives to traditional homecare such as Housing with Care and more preventative measures which enable people to remain at home for longer.Self Directed Support will continue to encourage alternatives to traditional homecare services and work will continue to develop a market place to support social enterprise and self-employed carers in order to improve choice to people when using all Self Directed Support options.Remodel Housing Support services to ensure equity of access based on need.Implement the proposals for accommodation with care for adults in line with the Strategic Housing Investment Plan.
<ul> <li>which enable people to remain at home for longer.</li> <li>Self Directed Support will continue to encourage alternatives to traditional homecare services and work will continue to develop a market place to support social enterprise and self-employed carers in order to improve choice to people when using all Self Directed Support options.</li> <li>Remodel Housing Support services to ensure equity of access based on need.</li> <li>Implement the proposals for accommodation with care for adults in line with the Strategic Housing Investment Plan.</li> </ul>
Self Directed Support will continue to encourage alternatives to traditional homecare services and work will continue to develop a market place to support social enterprise and self-employed carers in order to improve choice to people when using all Self Directed Support options. Remodel Housing Support services to ensure equity of access based on need. Implement the proposals for accommodation with care for adults in line with the Strategic Housing Investment Plan.
<ul> <li>and work will continue to develop a market place to support social enterprise and self-employed carers in order to improve choice to people when using all Self Directed Support options.</li> <li>Remodel Housing Support services to ensure equity of access based on need.</li> <li>Implement the proposals for accommodation with care for adults in line with the Strategic Housing Investment Plan.</li> </ul>
carers in order to improve choice to people when using all Self Directed Support options. Remodel Housing Support services to ensure equity of access based on need. Implement the proposals for accommodation with care for adults in line with the Strategic Housing Investment Plan.
Implement the proposals for accommodation with care for adults in line with the Strategic Housing Investment Plan.
Housing Investment Plan.
Implement relevant key actions and commitments linked to the outcomes detailed in the Dundee
Housing Contribution Statement 2016.
Develop a Strategic Commissioning Statement for technological care and implement actions alongside partnership agencies.
Increase the range of technological supports.
Secure capital funding for developing wheelchair housing.
Review the current models of residential care for older people in line with future of residential care.
Disinvest in residential forms of care for older people and increase investment in accommodation with support.
Evaluate the impact of co-location of welfare rights staff within GP surgeries and health centres and make recommendations for further roll-out
Data Source Health and Care Experience Survey

National Indicator 18: % of adults with intensive care needs receiving care at home					
	2014 2015 Direction of Travel				
Dundee	50.4%	49.9%	maintained within 5%		

Scotland	56.2%	51.1%	maintained within 5%		
What we have	More people with complex needs are using direct payments.				
achieved to date	There has been a significant amount of work with staff to develop procedures and Self Directed Support guidance.				
	There has been training for all	staff on Self Directed Support	and Direct Payments.		
What we plan to do	Continual focus to increase the number of people utilising Self Directed Support Options.				
	Plan to increase the number of	f Housing with Care and Accon	nmodation with Support options.		
	Remodel respite services to as	sist carers to support people v	vith complex needs at home.		
Data Source	ISD Tableau				

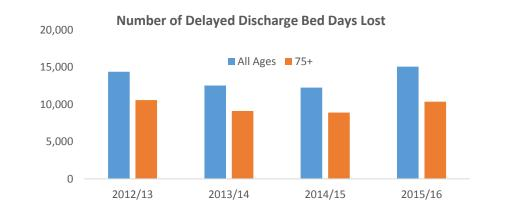
National Indicator 15: Proportion of last 6 months of life spent at home or in a community setting						
2009/10 2010/11 2011/12 2012/13 2013/14 Direction of Travel					Direction of Travel	
Dundee	91.6%	91.6%	92.2%	92.0%	92.6%	<mark>maintained within 5%</mark>
Tayside	91.9%	92.0%	92.3%	92.1%	92.2%	<mark>maintained within 5%</mark>
Scotland	90.5%	90.6%	91.0%	91.1%	90.8%	<mark>maintained within 5%</mark>



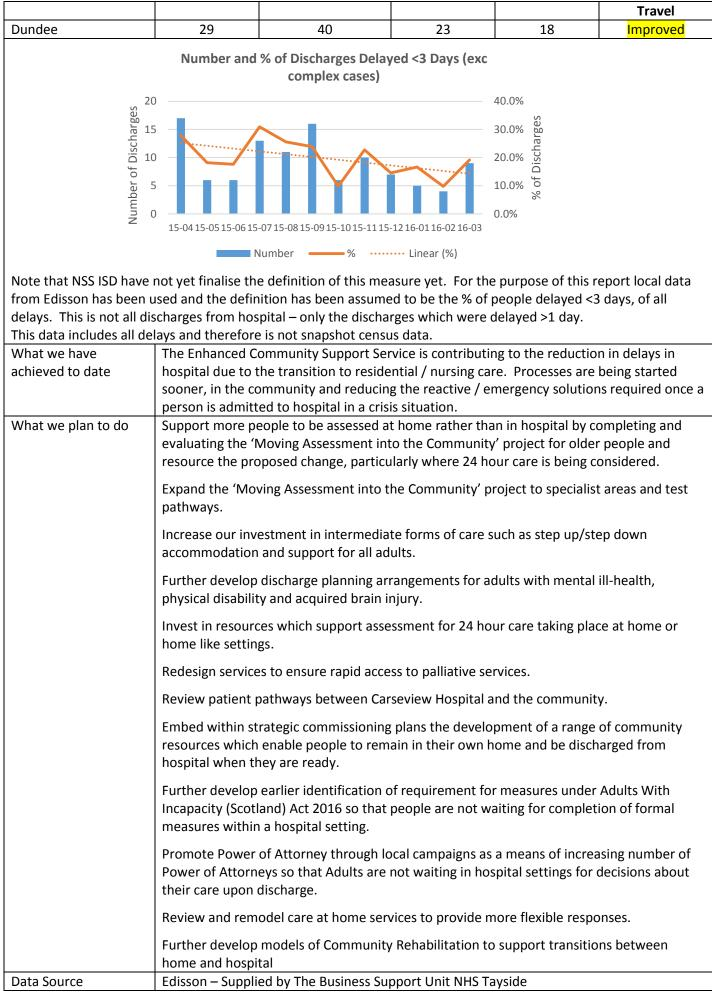
Narrative	This above chart shows that between the years 2009 and 2014 there was a gradual increase in the amount of time people in Dundee spent at home or in a community setting during the last 6 months of life. In 2013/14, 92.6% of time for people in Dundee was spent at home or in a community setting. This figure is slightly higher than the percentage for Tayside and Scotland as a whole.
	There is slight variation shown between the most deprived LCPP areas and the most affluent LCPP areas. The West End had the highest percentage of time spent by people at home or in a community setting during their last 6 months of life. The West End is one of the most affluent LCPP areas.
	From the information and figures available it is not possible to determine whether the proportion of time people in Dundee spent at home in their last 6 months of life, or the location of death for those involved, would have accorded with their personal preferences or choice.
What we have achieved to date	Developed resources to support safe palliative care in the community/care homes. Developed and tested response standards in 2 community nursing zones. Older people supported through end of life and palliative care.
What we plan to do	We are seeking funding to develop the palliative care tool bundle and response standards across community based health and social care services.

	We are contributing to a partnership with MacMillan to build supports and services for people living with cancer.
	As lead for hosted palliative care services we will seek to review our models of service delivery across Tayside.
Data Source	ISD Scotland Publications

National Indicator 19: Number of days people spend in hospital when they are ready to be discharged					
All Ages	2012/13 2013/14 2014/15 2015/16 Direction of Trav				
Dundee	14,363	12,533	12,239	15,050	deteriorated
Tayside	39,666	41,473	38,969	43,646	deteriorated
75+					
Dundee	10,569	9,113	8,889	10,351	deteriorated
Tayside	31,711	32,691	29,839	31,437	deteriorated



Continue to focus on those service users delayed as a result of complex needs, who result in the most bed days lost per individual. The development of a step down and assessment model for residential care is planned for the future. ISD Scotland Publications 'Bed Days Occupied Tables' 2: % of people discharged from hospital within 72 hours of being ready			
Continue to focus on those service users delayed as a result of complex needs, who result in the most bed days lost per individual. The development of a step down and assessment model for residential care is planned for the future.			
Continue to focus on those service users delayed as a result of complex needs, who result in the most bed days lost per individual. The development of a step down and assessment model for residential care is planned for the			
Continue to focus on those service users delayed as a result of complex needs, who result in the most bed days lost per individual.			
Review and refresh the Delayed Discharge Improvement Plan.			
Extend the range of supports for adults transitioning from hospital back to the community.			
We have mainstreamed a number of Reshaping Care for Older People projects and fully embedded them into models of working. An example is the development of a community pharmacy technician within the enablement service. This post supports people from hospital by dealing with medicine complications which would otherwise have caused delays in discharge.			
Pathways from hospital have been reviewed and assessment services have been aligned to more locality based working.			
The capacity within the Mental Health Officer team has been enhanced and Dundee City has joined a Power of Attorney Campaign to support the discharge of people who are delayed in hospital as a result of a legal issue around guardianships.			
There are currently 2 step down housing options which are working very well. An example of this is a 'Smart Flat' which uses a range of Technology Enabled Care to support people who are waiting for housing adaptations of a new home and who are delayed in hospital. A third step down housing option will be introduced during 2016/17.			
t v c j l f r v e f t c			



## National Outcome 3 – Positive Experiences and Outcomes

People who use health and care services have positive experiences of those services and have their dignity respected

(National Indicator 22 – % of people discharged within 72 hours of being ready also links to National Outcome 3, however the data is presented under National Outcome 2

National Indicator 15 – proportion of last 6 months of life spent at home or in a community setting also links to National Outcome 3, however the data is presented under National Outcome 2

	2013/14	2015/16	Direction of Trave		
Dundee	82%	76%	deteriorated		
Scotland	79%	75%	maintained within 5%		
Highest Dundee	100% Taybank 2 (11), Stobswell (3), Whitfield (8)*	100% Taybank (5)*			
Lowest Dundee	50% Grove (4)*	50% Muirhead (6)* and **			
What we have achieved to date	<ul> <li>*Total number of responses in brackets</li> <li>*Total number of responses in brackets</li> <li>** Discussion to take place regarding the inclusion of Muirhead</li> <li>Established a community based Catheter Change Clinic. The model will be rolled out across the city and will incorporate other health interventions (wound care) freeing up GP practice nurse time to support other early interventions. Increase in attendance.</li> <li>Expanded the Enhanced Community Support service, including the testing of multidisciplinary assessment meetings at GP practice level.</li> <li>Improved the alignment between GPs and Geriatric Consultants.</li> <li>Tested delivering Welfare Rights within 2 GP practices. In the initial test £390,560 of benefits were generated.</li> <li>Expanded volunteer social prescribing to support service users to connect and engage in</li> </ul>				
What we plan to do	Iocal community services.         Shift the balance of building based to non-building based day opportunities.         Redesign non-acute services for older people (MfE/POA) and develop more community supports.				
	Remodel and further develop multidisciplinary team approach with General Practice at the centre.				
	Roll out of the Welfare Rights service within GP practices				
	Develop the 'House of Care' Model for care and support planning, ensuring this links with partners' approaches to person centred care, for those with a long term condition.				

Data Source	Health and Care Experience Survey		
National Indicator 5: 9	6 of adults receiving any care or support who rate it as excellent or good		
	2013/14 2015/16 Direction of Travel		
Dundee	89%	94%	improved

Scotland	84%	92%	improved
Highest Dundee	100% Taybank 2 (11), Hawkhill (6), Hillbank (13), Muirhead (7)**, Nethergate (6), Ryehill (9), Westgate (9), Whitfield (9)*	100% Invergowrie (5), Lochee (16), Westgate (12), Taybank (6), Park Ave (12)*	
Lowest Dundee	66.7% Downfield (9)*	66.7% Muirhead (6)*, Coldside (9)*, Princes Street (9)*	
What we have achieved to date	*Total number of responses in brackets ** Discussion to take place regarding the inclusion of Muirhead The achievements which contribute to the improved performance of this indicator are a combination of the outcomes of most of the achievements already reported, therefore they have not been duplicated.		
What we plan to do	<ul> <li>We are rolling out outcome focussed assessments across health and social care services. This will allow us to monitor and evaluate outcomes for people and take action as required.</li> <li>We will start to build evaluation processes which assess the impact of change on service user experience as we further develop our services.</li> <li>The analysis from this data at aggregate level will inform the development of new services and practices across health and social care integration.</li> </ul>		
Data Source	Health and Care Experience Survey		

National Indicator 6: % of people with positive experience of accessing their GP practice				
	2013/14	2015/16	Direction of Travel	
Dundee	88%	90%	maintained within 5%	
Scotland	87%	87%	maintained within 5%	
Highest Dundee	100%	awaiting data at GP		
	Muirhead (130)	practice level		
	**, Whitfield			
	(87)*			
Lowest Dundee	72.7%	awaiting data at GP		
	Family (77)*	practice level		
What we have	*Total number of re	esponses in brackets		
achieved to date	** Discussion to tak	e place regarding the inclus	ion of Muirhead	
	Tested delivering Welfare Rights from within 2 GP Practices. In the initial test 216 patients were seen and £390,560 of benefits generated. 88% of appointments were kept, with the service demonstrating a shift from reactive longer term work (tribunals) to more proactive preventative work. The service is in the progress of expanding the number of practices it provides the service in.			
	Over the last year we have aligned services to GP practices, including the alignmen Geriatrics to GPs, social prescribing, welfare rights and the enhanced community service.			
What we plan to do	Address local challenges to General Practice boundaries and changing workforce and			

	remodel in partnership with GPs.
	Test improved and more efficient models of service delivery in partnership with General Practice, focusing initially on long-term conditions and older people.
	Support new models of General Practice care and Out of Hours urgent care in line with Sir Lewis Ritchie's 2015 review.
Data Source	Health and Care Experience Survey

	tor 17: Proportion of care services a 2013/14	2015/16	Direction of Travel		
Care Homes	40%	66.5%	Improved		
Other Adult	Data not available	68%			
Services					
Narrative	-	mmary from the report about Adu 3 during May 2016. There will be a e.			
	services in Scotland. The regures respective National Care Stand	The Care Inspectorate is responsible for the inspection and regulation of all registered care services in Scotland. The regulatory authority ensures that care service providers meet their respective National Care Standards and that in doing so they provide quality care services. The Care Inspectorate use a six point grading scale, against which certain key themes are graded.			
	Of the 63 registered service undertaken.	s listed in the Performance Re	port, 119 inspections were		
	themes in their last inspection were graded <sup>6</sup> 'excellent' in the service, Gowrie Care College So Support, Quality of Staffing and was not assessed). A further Gowrie Care and Turning Poi assessed for a number of their Of the 63 establishments insp Care and Support, 3% improve of Staffing and 25% improvement Of the 63 establishments inspection Support, no services downgrad	ult Respite Centre, was graded 6 h. Rose Lodge, a Care at Home a eir last two inspections in all qualit upport Services, was graded 6 'exc d Quality of Management & Leader r two Care at Home and Housing int Scotland were graded 6 'exc Dundee services at their last inspec- ected, there was a 25% improven ment for Quality of Environment, ent in Quality of Management and Leader tected 11% of services were downgr ded for Quality of Environment, 5% for Quality of Management and Leader for Quality of Management a	nd Housing Support Service, ty themes assessed. Another cellent' for Quality of Care & rship (Quality of Environment g Support providers, namely ellent' in all quality themes ctions. nent in grades for Quality of 25% improvement in Quality Leadership. raded for Quality of Care and % downgraded for Quality of		
	Quality of Environment and Leadership. A full review of th service provider to support im Partnership representatives un ensure a collaborative approac	resulted in grade 2 'weak' for Qua grade 1 'unsatisfactory' for Qua is service is currently being undert provement in the quality of servic dertaking the review are liaising cl h is being taken to service improve	uality of Management and taken in partnership with the es provided to service users. osely with Care Inspectors to ment.		
	of the 63 services covering a service	ce's previous two inspections, requ range of issues relating to the h n up setting out the actions the ser	ealth, welfare and safety of		
	During the same period, there the	were 11 complaints to the Care I	nspectorate relating to 10 of		

	63 care services in Dundee.		
	No enforcement action has been required to be taken in respect of services reported upon, either directly by the Care Inspectorate or by Dundee City Council taking a decision to suspend any referrals to services. In some cases a service may decide not to receive referrals themselves over a period to allow a period of improvement and consolidation to take place.		
What we plan to	The introduction of the Social Care (Self Directed Support) Act 2013 will progress personalised		
do	models of care further and meet the demand for more aspirational day supports.		
	A review of available types of accommodation to ensure there is adequate access to appropriate housing stock, tailored to specific needs of individuals, available for now and in the future.		
Sources	IJB Paper 4 <sup>th</sup> May 2016 – Dundee Registered Service for Adults (exc Care Homes)		
	Care Inspectorate Information Request		

## National Outcome 4 – Quality of Life

Health and Social Care Services are centred on helping to maintain or improve the quality of life of service users. Everyone should receive the same quality of service no matter where they live

National Indicator 7:	Percentage of adults supported at	home who agree that their servic	es and support had an		
impact in improving or maintaining their quality of life					
	2013/14	2015/16	Direction of Travel		
Dundee	88%	88%	<mark>maintained</mark>		
Scotland	85%	84%			
Highest Dundee	100%	100%			
	Muirhead (6), Grove (4),	Park Ave (11), Taybank (6),			
	Taybank 2 (10), Hillbank (13),	Westgate (11), Broughty (12),			
	Ancrum 2 (9), Nethergate (5),	Ryehill (5)*			
	Lochee (6), Whitfield (7)*				
Lowest Dundee	66.7%	66.7%			
	Erskine (12), Stobswell (3),	Stobswell (9)*			
	Invergowrie (6)*				
What we have	*Total number of responses in bra	l ackets			
achieved to date	Creative Engagement, through the arts, is a developing non-medical therapeutic				
	intervention option that can ope	erate alongside existing treatme	nts by addressing		
	psychosocial benefits (mood, co	nfidence, self-esteem ) associa	ited with positive		
	health and well being. Tayside	Healthcare Arts Trust (THAT) has	s been at the forefront		
	of its development locally acros	s a wide range of Long Term Cor	nditions (LTCs). Its		
	nationally recognised work with	stroke (ST/ART Project and ACE	S research) has		
	earned recurring funding from N	NHS Tayside and partnership sup	port from Dundee		
	Contemporary Arts and others.	THAT has for some years been of	demonstrating the		
	applicability of this approach for other LTCs, particularly Dementia, COPD, Parkinson's				
	and MS and continues to seek a	dditional recurring funding to er	mbed this work.		
Opportunities for further developments around other health inequality tar					
	be explored with innovative tes	t of change work.			
What we plan to do	Increase the use of volunteers to support adults and older people in their lifestyle choices.				
	Contribute to the outcome of the	Steps to Better Healthcare reviev	v of Learning Disability		

	in-patient services and increase the provision of community health supports whilst reducing the bed base.
	Continue to increase opportunities for adults with a Learning Disability and/or Autism to receive more personalised support in leisure, recreational and social activities, including in the evening and at weekends.
	We are rolling out outcome focussed assessments across health and social care services. This will allow us to monitor and evaluate outcomes for people and take action as required.
	We will increase the number of housing with care and accommodation with support.
	We will roll out the welfare rights service within GP practices.
	Explore and develop opportunities to embed creative engagement through the Arts within mainstream service and support delivery
Data Source	Health and Care Experience Survey

## National Outcome 6 – Carers are Supported

People who provide unpaid care are supported to look after their own health and wellbeing. This includes reducing any negative impact of their caring role on their own health and wellbeing.

(National Indicator 18 - % of adults with intensive needs receiving care at home links to Outcome 6, however the data is presented under Outcome 2)

National Indicator	8: % of carers who feel supported	d to continue in their caring role			
	2013/14	2015/16	Direction of Travel		
Dundee	43%	44%	improved		
Scotland	44%	41%			
Highest Dundee	70.6%	71.4%			
	Terra Nova (17)*	Taycourt (14)*			
Lowest Dundee	10%	21%			
	Grove (10)*	Family (14)*			
What we have	*Total number of responses in b	rackets			
achieved to date	<ul> <li>The Public Social Partnership is a co-productive arrangement involving service users and carers in designing and delivering services for people with mental health problems and their carers.</li> <li>A short breaks bureau has been established to support carers and the people they care for to arrange all aspects of planning a short break.</li> <li>There has been a reduction in transitional respite beds for adults as some beds, previously used for traditional respite are now being used for step down brain injury.</li> </ul>				
	Developed a co-designed flexible inquiry approach to explore new ways of engaging with carers in two localities. This will support the sharing of experiences of caring and support the development of the Carer's Strategic Commissioning Statement.				
	Developed a Carers Media campaign which was launched in Carers Week.				
	Established a Short Breaks Service supported by a brokerage service. Approximately 172 carers have accessed or are accessing the service. Of those who have accessed a short break service 1005 reported a range of improvements in caring role, health and life balance. These positive outcomes are also reflected by those who received respite at home. The brokerage service has also supported carers to access a range of services which support wellbeing				

	(education, therapies, etc.)
	Tested a model of supported respite within the independent sector and with one service user/provider and agreed two further tests of change within different care providers.
What we plan to	We will continue to build on research and use this evidence base to inform the commissioning
do	of services across all service areas.
	We will continue to invest in partnership arrangements.
	We will continue to expand the types of support for carers and focus on ongoing support which will reduce the need for a crisis response. Examples of these are Time for You.
	We will review the Public Social Partnership and based on this we will roll out alternative models.
Data Source	Health and Care Experience Survey

## National Outcome 7 – People are Safe

People who use health and social care services are safe from harm

	9: % of adults supported at home 2013/14	2015/16	Direction of Travel		
Dundee	90%	85%	deteriorated		
Scotland	85%	84%	maintained within 5%		
Highest Dundee	100%	100%	Indintallieu within 5%		
Tignest Dundee	Coldside (10 respondents),	Taybank (6 respondents),			
	Taybank 2 (11), Grove (3),	Westgate (11), The Mill (6),			
	Hawkhill (6), Lochee (6),	Whitfield (6)*			
	Muirhead (7), Nethergate (6),	(-)			
	Whitfield (8)*				
Lowest Dundee	66.7%	60%			
	Stobswell (3)*	Muirhead (5)*and **			
What we have	*Total number of responses in brackets				
achieved to date	** Discussions are taking place regarding the inclusion of Muirhead				
	Safe zone/place working groups established. Staff and volunteers trained. Safe Zone Bus				
	launched and active every Friday and Saturday night. Close working partnership across				
	health, social work, police, red cross and pastoral services. Service users diverted from A&E				
	services and police services.				
What we plan to	Implement the recommendation	ns within the Adult Support and I	Protection Committee		
do	Biennial Report (2014-2016) when published.				
	Prevent and eradicate Violence Against Women (including Domestic Abuse)				
	- Introduce the Caledonian Programme to work with perpetrators of domestic abuse				
	<ul> <li>Introduce the Safe &amp; Together model for working with families affected by domestic abuse</li> </ul>				
	<ul> <li>Deliver awareness sessions on Harmful Practices (including FGM, Forced Marriages and 'honour' based violence) to professionals across the city.</li> </ul>				
	Work in partnership to address the issue of domestic abuse by identifying high risk victims.				
	We will prevent further incidenc	es of abuse against them by usir	ng the Multi Agency Risk		

	Assessment Case Conferencing process to enhance the safety of victims of domestic abuse.
Data Source	Health and Care Experience Survey

	2014/15	2015/16	Direction of Travel	
Dundee	11,535	11,631	maintained within 5%	
Tayside	10,489	maintained within 5%		
	Readmissions to h	ospital within 28 days		
	Numper of readmissions 12,000 12,000 6,000 4,000 2,000 0 2014/15 2015/1	Dundee — Taysi .6 2016/17 2017/18	ide 2018/19	
What we have achieved to date	We have remodelled the COPD Di hospital.	scharge service to support r	nore adults discharged from	
	We have expanded the Enhanced multidisciplinary assessment mee		e, including the testing of	
What we plan to	Extend the range of supports for a		spital back to the community	
do	Continue to roll out the Enhanced Community Support service.			
	Reviewing models of service and o OT services.	care for AHP services, which	includes the remodelling of	
Data Source	ISD Linked Catalogue			

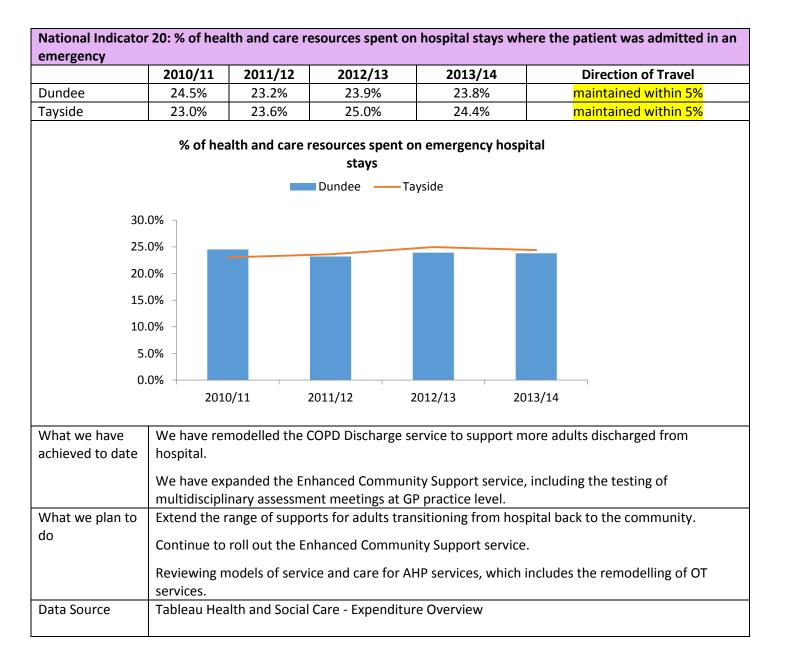
National Indicator 16: Falls rate per 1,000 population in over 65's			
	2014/15	2015/16	Direction of Travel

Dundee	42	42		<mark>maintained within 5%</mark>
Tayside	35	35		maintained within 5%
e aged 65+	Number of fa	alls per 1,000 peop	-	yside
Rate per 1,000 people aged 65+	30 - 25 - 20 - 15 - 10 - 5 - 0 - 2014/15 2015	/16 2016/17	2017/18	2018/19
M/h at use h ave	Developed a dueft a view		<b>f</b>	
What we have achieved to date	a mentoring programme		-	vork supported by e-learning and
What we plan to do	by AHP staff if presenting single point of referral, to prevention care home ec classes now well establis outcomes. Introduced se	g with a fall and fol riage takes place ar ducation resulting i hed in community elf referrals to CRT t ducational compon	low up intervend information n a reduction i venues showin to improve acc ent. This will p	prevent patients from waiting too
	In discussions with Dundee College to start a project were students are trained in Ota and then with CRT support are able to implement it within care homes.			
	Home based Otago proje come to the class.	ect following the Ot	ago research f	for patients that are unable to
	prevent re-referrals and	re current falls. Bas	sed on the puli	
Data Source	Adapted from an ISD Info	ormation Request (	IR2015-02169	)

National Outcome 9 – Resources are used Efficiently and Effectively.

To deliver Best Value and ensure scarce resources are used effectively and efficiently in the provision of health and social care services

(National Indicator 12 - rate of emergency admissions for adults links to National Outcome 9, however the data is



ITEM No ...9......

Appendix 3



# **Dundee Health and Social Care Partnership**

Q1 Performance Report 2016/17

The Strategic Commissioning Plan presented a Case for Change which will only be achieved if strategic shifts in the way services are prioritised, accessed, organised and delivered, take place. This will involve a process of investment towards some areas of service and disinvestment in others, with resources deployed towards a more preventative and integrated community based approach. Taking account of our vision, our strategic needs assessment, the Case for Change, the views of our citizens and partners and our desired outcomes, eight priority areas were identified which will underpin the delivery of this Plan. These are:

- 1. Health Inequalities
- 2. Early Intervention/Prevention
- 3. Person Centred Care and Support
- 4. Carers
- 5. Localities and Engaging with Communities
- 6. Building Capacity
- 7. Models of Support/Pathways of Care
- 8. Managing our Resources Effectively

Under each of these eight priorities there are a range of strategic shifts that have been identified. It is recognised that all of these priorities, and their associated strategic shifts, are 'cross cutting' and will impact on each other. For the purposes of clarity, however, the following are the strategic shifts which are most strongly related to each of the eight priorities identified. The first 2, highlighted in bold have been reported against.

## 7. Models of Support/Pathways of Care

- Investing in tests of change/remodelling of services which are designed to improve capacity and flow between large hospitals and the community
- Redesign models of non-acute hospital based services and re-invest in community based services
- Remodelling local authority residential care to provide more targeted and specialist resources
- Remodel General Practice in line with G.P. cluster model, the changes to the GMS contract and the opportunities afforded through integration
- Investing in the transformation of community nursing services to deliver the Tayside District Nursing vision and model, improving outcomes for adults and older people
- Remodelling and investing in the development of, and increase in, accommodation with support
- Remodelling and investing in the development of day opportunities for adults and older people
- Investing in and expanding the range of telehealth and telecare supports
- Re-model and prioritise mainstream and specialist services to ensure a rapid and effective response to protecting people concerns

Strategic Shift	Investing in tests of change/remodelling of services which are designed to improve capacity and flow between large hospitals and the community
Local Indicators (Draft)	Number of Bed Days Lost in hospital when person is awaiting discharge
	% of delays where person discharged within 72 hours
	% of people requiring reduced homecare following enablement
	Number of patients who were discharged from the ward then readmitted as an emergency to any NHS Tayside location within 28 days of discharge. Presented by the month of initial discharge along with the rate for readmissions per 1000 discharges
	Emergency admission rates per 100,000 people

## Number of Delays in hospital where person is awaiting to go home

		<u> Fable A All Delays (</u>			
All Ages	2012/13	2013/14	2014/15	2015/16	Direction of Travel
Dundee	14,363	12,533	12,239	15,050	<b>deteriorated</b>
Tayside	39,666	41,473	38,969	43,646	deteriorated
75+					
Dundee	10,569	9,113	8,889	10,351	<b>deteriorated</b>
Tayside	31,711	32,691	29,839	31,437	deteriorated

	Та	ble B Standard Dela	ays (Bed Days)		
All Ages	2012/13	2013/14	2014/15	2015/16	Direction of Travel
Dundee	9911	8050	9050	8382	Improving
Tayside	33205	34026	31 322	31, 744	deteriorated
75+					
Dundee	7,962	6,288	7,136	6661	Improving
Tayside	27,610	27,878	25,535	25, 105	Improving

Table C Code 9 Bed Delays (Bed Days)					
All Ages	2012/13	2013/14	2014/15	2015/16	Direction of Travel
Dundee	4,452	4,483	3,189	6,668	<b>deteriorated</b>
Tayside	6,461	7,447	7,647	11,902	deteriorated
75+					
Dundee	2,607	2,825	1,753	3,690	deteriorated
Tayside	4,101	4,813	4,304	6,332	deteriorated

## Discharge Data Types

Standard delays are defined by ISD Scotland as delays where the standard maximum delay period applies. This includes patients delayed due to awaiting assessment, housing, equipment, care home or nursing placements.

Code 9 delays are used by ISD Scotland to describe delays where the standard maximum delay is not applicable. This is in recognition that there are some patients whose discharge will take longer to arrange and would include patients delayed due to awaiting place availability in a high level needs specialist facility and where an interim option is not appropriate, patients for whom an interim move is deemed unreasonable or where an adult may lack capacity under adults with incapacity legislation.

## **Discharge Data Information (Bed Delays)**

Standard delays tend to be associated with higher volume of people who are inpatients. This is mainly due to our activity in relation to streamlining processes, PDD work and changes to social care packages taken forward.

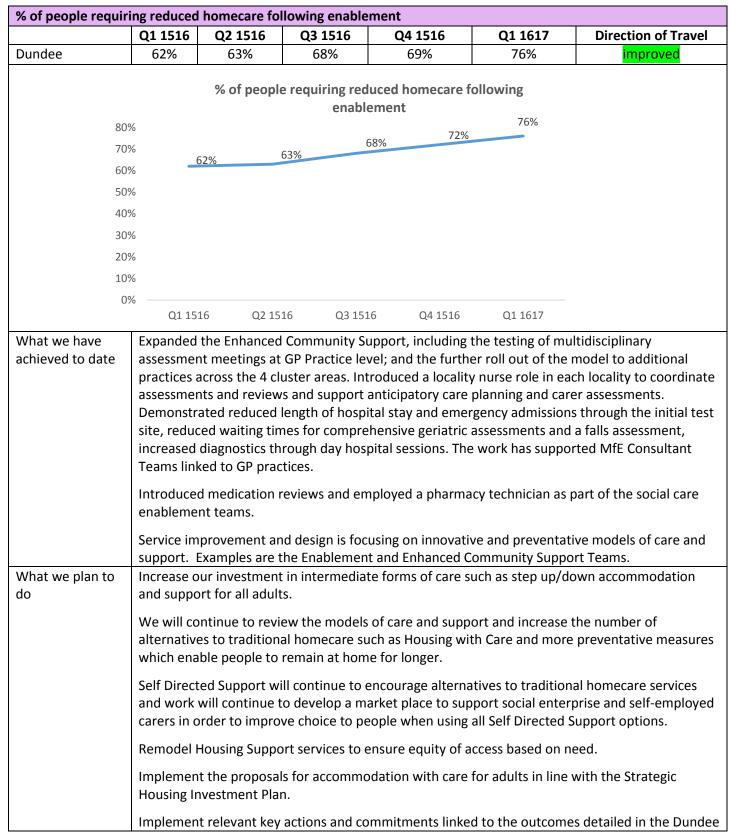
However, where we have seen a decrease in our performance against bed delays is in relation to code 9 delays as demonstrated in Table C. Code 9 delays tend to be reflective of lower number of patients in line with our weekly reporting. This decrease affects the overall totals as demonstrated in Table A. The reason for the increase is mainly due to a change in recording practice, as a result of improvement work, within specialist hospitals where recording of delays has increased as a result of these now being reported.

It was agreed within the Discharge Management Group that each care group strategic planning group would incorporate consideration in relation to complex care packages and specialist facilities within their strategic commissioning statements to support a strategic focus in relation to bed delays for patients with more complex needs.

песаы	
What we have achieved to date	There are currently 2 step down housing options which are working very well. An example of this is a 'Smart Flat' which uses a range of Technology Enabled Care to support people who are waiting for housing adaptations of a new home and who are delayed in hospital. A third step down housing option will be introduced during 2016/17.
	The capacity within the Mental Health Officer team has been enhanced and Dundee City has joined a Power of Attorney Campaign to support the discharge of people who are delayed in hospital as a result of a legal issue around guardianships.
	Pathways from hospital have been reviewed and assessment services have been aligned to more locality based working.
	We have mainstreamed a number of Reshaping Care for Older People projects and fully embedded them into models of working. An example is the development of a community pharmacy technician within the enablement service. This post supports people to be discharged from hospital by dealing with medicine complications which would otherwise have caused delays.
What we plan to do	The Enhanced Community Support Service is working with people to identify increased support needs, particularly around requirements for care home placements at an earlier stage. It is anticipated that this proactive planning will have the positive effect of minimising the number of applications for care homes and also Power of Attorney which often happen as a crisis response when the person is in hospital.
	Extend the range of supports for adults transitioning from hospital back to the community.
	Review and refresh the Delayed Discharge Improvement Plan.
	Continue to focus on those service users delayed as a result of complex needs, who result in the most bed days lost per individual.
	The development of a step down and assessment model for residential care is planned for the future.

	Q1 14/15	Q2 14/15	Q3 14/15	Q4 14/15	Direction of
		· ·			Travel
Dundee	29	40	23	18	Improved
	Number and % of	Discharges Delayo cases)	ed <3 Days (exc co		
18				35.0%	
16 See 14				30.0%	
lu 12			•	25.0% မိ	
10 E		······································		20.0% – 20.0%	
Number of Discharges				. — 15.0%  — 5	
quin 4				10.0% 😪	
Z 2				5.0%	
0	15-04 15-05 15-06 15-07	7 15-08 15-09 15-10 15	-11 15-12 16-01 16-02	0.0%	
		lumber%			
Note that NSS ISD have no from Edisson has been us	ot yet finalise the de	efinition of this me	asure yet. For the	• •	•
delays. This is not all disc	harges from hospita	al – only the discha	arges which were o		, .
This data includes all dela What we have achieved				ting to the reduct	ion in dolous in
to date	The Enhanced Con hospital due to the			-	•
	sooner, in the com	nmunity and reduc	ing the reactive /		-
What we plan to do	a person is admitte			han in hacnital hu	completing and
what we plan to do	Support more peo evaluating the 'Mo				
	resource the prop	-			• •
	Expand the 'Movir pathways.	ng Assessment into	o the Community'	project to special	ist areas and test
	Increase our inves accommodation a			e such as step up/	step down
	Further develop di physical disability		-	adults with ment	al ill-health,
	Invest in resources home like settings		sessment for 24 h	our care taking p	lace at home or
	Redesign services	to ensure rapid ac	cess to palliative s	services.	
	Review patient pa	thways between C	Carseview Hospital	l and the commur	nity.
	Embed within strategic commissioning plans the development of a range of community resources which enable people to remain in their own home and be discharged from hospital when they are ready.				
	Further develop ea		•		
	Incapacity (Scotlar measures within a	-	at people are not v	waiting for compl	etion of formal

	Power of Attorneys so that Adults are not waiting in hospital settings for decisions about their care upon discharge.
	Review and remodel care at home services to provide more flexible responses.
	Further develop models of Community Rehabilitation to support transitions between home and hospital
Data Source	Edisson – Supplied by The Business Support Unit NHS Tayside

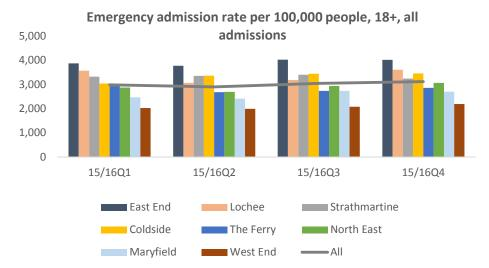


	Housing Contribution Statement 2016
	Develop a Strategic Commissioning Statement for technological care and implement actions alongside partnership agencies.
	Increase the range of technological supports.
Data Source	Enablement Service User Register

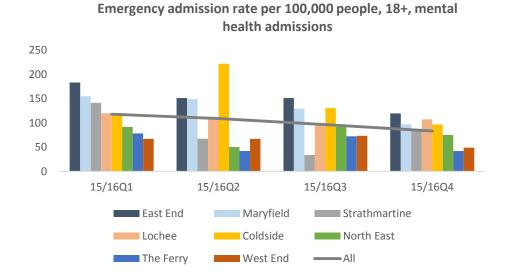
# Number of patients who were discharged from the ward then readmitted as an emergency to any NHS Tayside location 28 days of discharge. Presented by the month of initial discharge along with the rate for readmissions per 1000 discharges.

		• -		• -				
	Q1	Q2	Q3	Q4	Direction of Travel			
Bluebell ICU	125	79.4	196.7	244.9	deteriorated			
RVH Hospital (Wards					deteriorated			
1, 2, 3, 6 Rox Hse East								
and Rox Hse West)	87	83.3	80.5	133.3				
	9			0				
Kingsway Care Centre What we have achieved to date	0147.1173.90improvedRemodelled the COPD Discharge Service to support more adults discharged from hospital. (80% seen with 5 days of discharge/83% seen within 4 days of referral). 65% received additional support to meet their clinical needs, and data suggest that there is a reduction in re-admission rates (respiratory infection). Introduced Healthcare Support Workers to free up nurse time.Expanded the Enhanced Community Support, including the testing of multidisciplinary assessment meetings at GP Practice level; and the further roll out of the model to additional practices across the 4 cluster areas. Introduced a locality nurse role in each 							
What we plan to so	Introduced medication reviews and employed a pharmacy technician as part of the social care enablement teams. Invest in resources which support assessment for 24 hour care taking place at home or home like settings. Support more people to be assessed at home rather than in hospital by completing and							
	<ul> <li>evaluating the 'Moving Assessment into the Community' project for older people and resource the proposed change.</li> <li>Expand the 'Moving Assessment into the Community' project to specialist areas and test pathways.</li> <li>Further develop discharge planning arrangements for adults with mental ill-health, physical disability and acquired brain injury</li> </ul>							
Data Source	Qlikview, Inpatie	ent Activity App - R	Readmissions W	ithin 28 Days				

Emergency admission rates per 100,000 people							
	15/16Q1	15/16Q2	15/16Q3	15/16Q4	Direction of Travel		
Dundee	2,984	2,897	3,039	3,115	<mark>maintained within 5%</mark>		
Coldside	3,032	3,357	3,436	3,453	<mark>maintained within 5%</mark>		
East End	3,869	3,765	4,020	4,012	<mark>maintained within 5%</mark>		
Lochee	3,562	3,063	3,183	3,600	deteriorated (13%)		
Maryfield	2,468	2,416	2,734	2,695	<mark>maintained within 5%</mark>		
North East	2,867	2,692	2,934	3,059	<mark>maintained within 5%</mark>		
Strathmartine	3,318	3,352	3,399	3,237	<mark>maintained within 5%</mark>		
The Ferry	2,927	2,680	2,728	2,855	maintained within 5%		



- Q1 16/17 complete data is not currently available.
- East End has the highest emergency admission rate. This is consistent across all quarters and the rate peaked at Q4 15/16.
- The West End had the lowest emergency admission rate across all quarters.
- There is a correlation between emergency admission rates and age and deprivation.



- Q1 16/17 complete data is not currently available.
- In all, except for 1 quarter, coldside had the highest emergency admission rate due to mental health.
- During Q2 15/16 there was a significant peak in the emergency admission rate due to mental health in

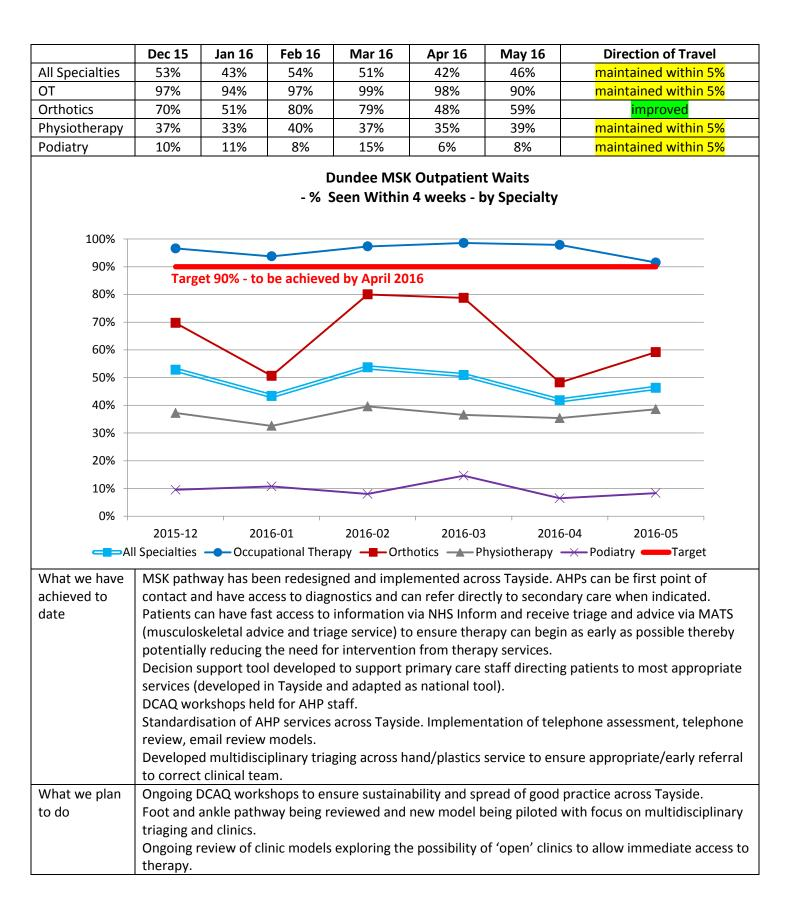
Coldside.What we have<br/>achieved to dateThe demographic makeup up Dundee's population is increasingly putting pressure on health and<br/>care services. Dundee has an ageing population and due to the effects of deprivation many

	people are developing morbidities and multi-morbidities earlier in life than in more affluent areas. Despite all efforts to provide preventative and anticipatory care and support, the health complexities which many people are experiencing mean that a hospital stay is often unavoidable. In order to reduce admissions and to support people to live independently at home, the following improvements, have been made
	- The continued expansion of the Enhanced Community Support service, which is aligned to GP clusters and supports those most at risk of admission.
	<ul> <li>Enhanced the nursing input to homeless people and hard to reach people through a further development of the Parish Nurse approach. Tested a peer volunteer model.</li> </ul>
	Reviewed and consolidated existing health inequalities work to identify priorities and explored how this will be addressed at a locality basis. From this we have established the Health Inequalities Strategic Planning Group and are developing a Health Inequalities Commissioning Statement. Improvements include 286 Keep Well community team health checks (Q1 16/17), improved links and referrals from TSMS to consider wider health issues, hosting health and wellbeing network meeting across the city to support targeted outreach through the equally well programme.
What we plan to do	Redesign Stroke patient services Redesign the Tayside Neurological Rehabilitation services.
	Lead a review, with partners, of the current Learning Disability acute liaison service and develop future model. Increase our investment in intermediate forms of care such as step up/down accommodation and support for all adults.
Data Source	Source: ISD Linked Catalogue (SMR01, SMR50 and SMR04)

Strategic Shift	Redesign models of non-acute hospital based services and re-invest in community
	based services

Local Indicators (Draft)	£ saving from Hospital to Home – Step Down Resource – Blackwood Housing Partnership
	New MSK Waiting Times - Completed waits (4 week target)
	Proportion of last 6 months of life spent at home or in a community setting
	Falls rate per 1,000 people aged 65+
	COPD Discharge Service
	- % of people seen within 5 days of service
	- % of people seen within 4 days of referral
	- % of people who received additional support needs to meet their clinical needs

£ saving from Hospital to Home - Step Down Resource – Blackwood Housing Partnership					
	Q1	Q2	Q3	Q4	Direction of Travel
Dundee	£24,638				
What we plan to do	The outcome f investment cou CBIR and the c from hospital k commissioning Funding from t financial year 2 property. Full year fundin 2016 -17 2017 -18 The number of days. The care opposed to £2 If the person re whereas the co ongoing costs a reduced, there the CBIR cost o £18,862 which individual.	uld support and ommunity. This base to home an g of care package the Integrated C 2015/16 in respondent for the propertial ful,000 ful,000 ful,000 facility has alre	improve capa approach als d the added ves is much before are Fund was onse to the av rty costs are: hat the step of port the curre BIR. then this wor own property CBIR, such as ed that 10% of peing utilised a property for mate saving of ady demonstri	city and flow bet o contributes to r value of this mode ter defined. approved in the s ailability of a suit lown property ha ent individual is for uld have cost app was approximate facilities and staf f the CBIR cost re at the step down 150 days was (f4 f f24,638, during	second half of the ably accessible s been occupied is 150 675 per week as roximately £43,500, ely £14,512. There are f costs which cannot be mains, this means that property is £4,350.
	current tenant weeks. A third between CBRI as soon as it is	due to move to person current and the Mackini	their newly a ly transitionin non Centre wi	dapted property g through the ref Il be moving to th	within the next two nabilitation pathway ne step down property o their own property



	13/14				Direction of Travel
Dundee	92.58%				
Tayside	92.2%				
Scotland	90.8%				
Lochee	92.5%				
East End	91.8%				
Strathmartine	92.2%				
North East	92.2%				
Coldside	91.8%				
Maryfield	91.3%				
West End	94.5%				
The Ferry	93.7%				
What we have achieved to date	Entered into the seco people living with car		Authority Partners	ship in Scotland	to work with
What we plan to do	The Palliative Care To based health and soc evaluate care for any diagnosis. The aim of this projec individualised care an provide clear, consist delays in starting treat beneficial.	cial care services in E person with palliati ct is to give the pers nd support plan whit tent communication	oundee to enable s ve and end of life o on the best approp ch suits that person between seconda	taff to identify, care needs rega priate care throu n's needs and w ry and primary o	assess, plan and rdless of ugh an rishes. It would care and reduce
Data Source	NSS ISD				

Falls rate per 1,000 people aged 65+							
	2014/15	2015/16			Direction of Travel		

Dundee	42	42			maintained within 5%					
Tayside	35	36			maintained within 5%					
% of care home reside	% of care home residents *Tinetti scores which improved following Falls Exercise Class									
Dundee	91%	90%			<mark>maintained within 5%</mark>					
45		rate per 1,000 p	eople aged 65+							
40 35 30 25 20 15 10 5 0 0			Dundee —	— Tayside						
		015/16 2016/1	7 2017/18	2018/19						
What we have achieved to date	scored on the resid Developed a draft mentoring program Expanded on the fa AHP staff if presen	dent's ability to pe equipment prescri nme. Piloted an e- alls service to ensu ting with a fall and	rform specific tas bers learning fra learning module re Patients aged I follow up interv	sks. mework suppor over 65 years a rentions put in p	t and balance. The test is ted by e-learning and a re routinely screened by lace; offered a single point					
What we plan to do	Octago falls classe clinical outcomes.	evention care hom s now well establis Introduced self ref	e education resund hed in communi ferrals to CRT to	ulting in a reduct ty venues showi improve access.						
	<ul> <li>Rolling classes with an educational component. This will prevent patients from waiting too long before they start a class and hopefully help to prevent as many drop outs.</li> <li>In discussions with Dundee College to start a project were students are trained in Otago and then with CRT support are able to implement it within care homes.</li> <li>Home based Otago project following the Otago research for patients that are unable to come to the class.</li> </ul>									
Data Source	In development of re-referrals and re Adapted from an I NHS Tayside Physic	current falls. Base	d on the pulmon quest (IR2015-02	ary rehab mode 169)	munity to try and prevent I.					

- % of people seen within 4 days of referral\*\*
- % of people who received additional support needs to meet their clinical needs\*

\*Data for illustrative purposes only. From a stand alone study and data will not be available quarterly. \*\*This is the proposed measure for this service although data reported in this report from a stand alone study. Processes will be developed to enable this measure to be reported quarterly going forward.

	Nov 13 – March				Direction of Travel
	14				Direction of Traver
% of people seen within 5 days of service	80%				
% of people seen within 4 days of referral	83%				
% of people who received additional support needs to meet their clinical needs	65%				
What we have done to date	<ul> <li>Remodelled the COPD Discharge Service to support more adults discharged from hospital.</li> <li>Data suggest that there is a reduction in re-admission rates (COPD exasperation).</li> <li>Introduced a health care support worker role to increase capacity to support more complex COPD patients, as well as those being supported after discharge from hospital.</li> <li>We have undertaken questionnaires with the COPD team, patients and their carers, and general practice colleagues to assess the impact of the service.</li> <li>Of a sample of 30 patients who undertook a telephone questionnaire in Jan/Feb 16 <ul> <li>93% rated the service as very good or excellent</li> <li>93% felt the timing of the visit after discharge was just right</li> <li>79% said they understood their condition better as a result of the service</li> <li>97% of this sample were seen within 4 days of referral</li> </ul> </li> </ul>				
What we plan to do	We are looking at how we can proactively identify patients with COPD who would benefit from additional support to improve quality of life, and keep the patient in a homely setting where possible. We are also planning further work to assess the impact of the developments on patients.				