Basic Sensory Impairment Awareness

Deafness

Visual Impairment

Communication Tactics

Appropriate Terminology

Technology Deafblind

Statistics







Contents ...

- i. Background to this resource
- 1. What is sensory impairment?

 Causes of sensory impairment

 Recognising sensory impairment
- 2. Visual impairment
 What does it mean?
 Statistics
 Maximising communication and access
- 3. Deafness/hearing impairment
 What does it mean?
 Statistics
 Maximising communication and access
 Hearing aids benefits and limitations
- 4. Deafblindness/Dual sensory loss
 What does it mean?
 Statistics
 Maximising communication and access
- 5. Practical communication
 Fingerspelling
 Points for good communication
 Guiding awareness
 Communication support services
- 6. Useful contacts

i. Background

Basic Sensory Impairment Training for NHSScotland Frontline Staff

In 2009 NHS Education for Scotland commissioned Commtacs Training and Development to develop and deliver basic sensory impairment awareness training to reception, administrative and frontline staff across the NHS in Scotland.

The main tasks were:

- improve understanding and raise awareness of issues relating to visual impairment with solutions to enable people to manage their daily lives and remain independent
- provide introductory-level knowledge and understanding about deafness and introduce basic skills that can be used to assist communication between deaf and hearing people.
- provide introductory-level knowledge and understanding about deafblindness and introduce basic skills that can be used to assist communication between deafblind and hearing people

In 2009/10 and 2010/11 over 500 receptionists, administrative and frontline staff across NHSScotland took part in training sessions delivered in each Board area. The training was very successful and places were oversubscribed indicating a continuing need for this training. In order to meet this need and sustain the existing training, the training materials have been adapted to produce this stand alone web based resource which staff can work through at their own pace. In addition, it also provides a back up resource for participants of the original training courses.

Training was delivered on behalf of NES by COMMTACS training & development (www.commtacs.co.uk).

1. What is Sensory Impairment?

What does it mean

Causes

Recognising sensory impairment

1. What is sensory impairment?

Sensory impairment or sensory loss - what does it mean?

'Sensory impairment' or 'sensory loss' are umbrella terms used to describe loss of the distance senses i.e. sight and hearing.

You will find that the term 'sensory impairment' is commonly used by professionals rather than 'sensory impaired' individuals themselves who may be more likely to use the terms below.

There are three very distinct groups within sensory impairment:

- visually impaired people
- deaf people
- deafblind people

People with a sensory impairment will have experienced life with their individual impairment in a completely different way to others who may be classed as belonging to the same group – no two people will be exactly the same and services should not be delivered as if they were.









Causes of sensory impairment

The largest cause of sensory impairment is the ageing process with over 65s more likely to experience some level of sensory loss. The following is a list of some common causes, of course, this list is not comprehensive ...

Blindness/partial sight

Ageing process, e.g. age-related macular degeneration
Disease, e.g. diabetes
Infection, e.g. meningitis
Genetics e.g. retinitis pigmentosa (RP)
Injury or physical trauma
Cataract
Glaucoma

Deafness

Ageing process
Infection, e.g. meningitis, mumps, measles
Disease, e.g. Ménière's disease
Physical trauma
Exposure to loud noise
Genetics

Deafblindness

Ageing process

Maternal infection, e.g. rubella

Genetics, e.g. Usher Syndrome

Other congenital causes, e.g. premature birth

Combination of causes of deafness and blindness

Remember - the largest cause of visual, hearing and dual sensory loss is the ageing process

Recognising sensory impairment

At times it may be obvious that a person is either deaf, blind or deafblind, however, many people have developed coping strategies which may unintentionally conceal their impairment.

Indications that an impairment may be present could include one or a combination of the following ...

Loss of hearing

Wear a hearing aid
Use sign language
Fail to react to voices behind him/her
Have difficulties joining in a group
Turn up the volume on the TV/radio
Fail to respond to a doorbell, etc
Lean forward and look intently into the speaker's face
Give inappropriate responses
Ask for repetition of what was said

Loss of sight

Use a white cane
Use a guide dog
Fail to react to visual clues/motions
Bump into people/objects or trip over items on the ground
Move around tentatively, perhaps walking close to walls
Fail to see documents, cups, objects placed near them
Have to hold something very close to read it
Not look directly at you

Loss of both sight and hearing

Wear dark glasses

Display any of the above ... plus Use a red and white cane Find it difficult to 'hear' when the light is dim

2. Visual Impairment

What does it mean?

Statistics

Maximising communication and access

2. Visual impairment

What does it mean?

The term 'visual impairment' is used to refer to anyone who is blind or partially sighted.

Blind – what does it mean?

The current definition of blindness which is 60 years old states that the person can be registered blind when they are:

"substantially and permanently handicapped by defective vision, caused by congenital defect or illness or injury" (National Assistance Act, section 29, 1948)

Partially sighted – what does it mean?

People can also be registered as Partially Sighted.

People who are registered partially sighted have some useful vision and are sometimes referred to as having 'low vision'.

The **majority** of blind and partially sighted people have a little or some useful vision. Depending on the visual impairment individuals will see things very differently.

Some common conditions:

Age-related Macular Degeneration (AMD)

Cataract

Glaucoma

Diabetic Retinopathy

Retinitis Pigmentosa (RP) - Tunnel vision





Statistics - visually impaired people

How many people in Scotland are blind or partially sighted?

The Scottish Executive Statistics Release – Registered Blind and Partially Sighted Persons (2007) states:

Number of people registered blind: 22,561
Number of people registered partially sighted: 15,435

These figures combined equate to almost **7 people in every 1,000** will be visually impaired.

Note: these numbers are likely to be an *under-estimate* due to the voluntary nature of registration.

The Royal National Institute of Blind People (RNIB) state that around 2 million people in the UK have a significant sight loss. Given that Scotland makes up roughly 10% of the UK population, this could equate to over 200,000 people in Scotland having a sight loss to some extent.

Of those people with a visual impairment, approximately **85%** are aged over 65. (RNIB, 2006)



Think how you may have to change the way you deliver services or the layout of your workplace - taking into consideration the potential number of visually impaired people that use your services.

Communication and access difficulties

Here we highlight **some** problems experienced by blind/partially sighted people with communication and/or accessing information.

- Not being able to access printed material
- Difficulty in accessing the Internet / electronic devices
- Difficulty in getting to destinations and around the built environment
- Accessing unfamiliar buildings and environments
- Lack of awareness of others as to how to help

What can you do?

Taking 'positive' action is always better than trying to 'repair' communication breakdowns.

Maximising communication for blind/partially sighted people

- Always identify yourself even in known surroundings
- Always use names to identify people especially in a group situation
- Keep the visually impaired person informed of people moving around and/or leaving the room/table etc.
- Don't be concerned about using phrases such as "did you see Alice yesterday?"
- Do not use non-verbal communication e.g. pointing in the direction of something, shrugging shoulders, pulling faces
- Provide information in alternative formats:
 CD, email, extra large print, audio tapes, alectronic formats braille, moon, large print etc

You may also need to:

- Allow extra time
- Prepare an appropriate room
- Arrange for the alternative formats to be provided
- Take time to get the environment right
- Look at providing the equivalent of a ramp for wheelchair users

Small change big difference

3. Deaf / Deafness

What does it mean?

Statistics

Maximising communication and access

Hearing aids - benefits and limitations

3. Deaf/deafness

What does it mean?

There is no formal definition of deafness. It could be described using the medical model or terms that focus on the individual.

Terms used to describe **when** a person became deaf: acquired hearing loss or born deaf (post-natal / pre-natal)

People may describe themselves or be described as:

Hard of hearing

Deafened/profoundly deaf

Sign language users

Partially deaf

Partially hearing

Hearing impaired

Terms that also describe the **level** of hearing loss may be used (along with measurement in decibel loss - dB)

Mild 20 - 40 decibels Moderate 41 - 70 decibels Severe 71 - 95 decibels Profound 95+ decibels

'Normal' conversation at a distance of 1 metre is between 50-60dB

Some common conditions:

Age related deafness

Cochlea Ostosclerosis

Drugs (ototoxic deafness)

Maternal Rubella

Meningitis

Measles

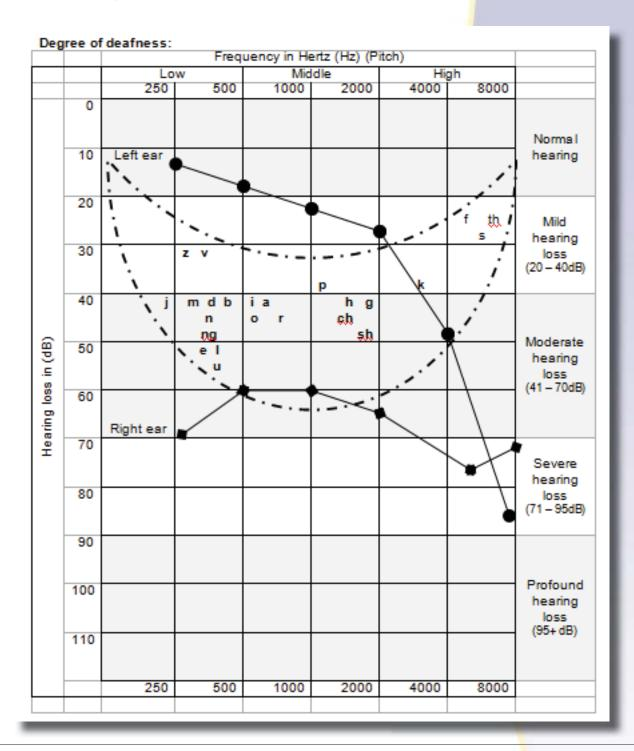
Noise Induced deafness

Presabyacusis

What we hear?

Deafness is not only about volume. Frequencies of sound have to be considered as well. It is more common for people to have a little useful hearing, particularly with the help of appropriately issued hearing aids.

The following chart highlights what a person hears (or not hears) plotted on an audiogram. Most deaf people will have a bi-lateral hearing loss which is similar in both ears. This chart shows a person who hears differently from ear to ear. In the most basic terms, this person will not hear clearly the speech sounds above each line at the given frequencies.



Statistics

How many people in Scotland are deaf?

As there is no central register of deafness, it is difficult to say accurately how many deaf people there are in Scotland, however a number of estimates exist:

Action on Hearing Loss (The Royal National Institute for Deaf People - RNID) estimates that **1 in 6** people in the UK have a hearing loss.

The Scottish Council on Deafness (SCoD) estimate that up to 1 in 5 of the Scottish population have a hearing loss may be more realistic, considering the ageing population and the heavy industrial past.

Based on the 1 in 6 ratio - The total number of people of all ages with deafness ranging from mild to profound in Scotland would be in excess of **800,000**.

From this figure - there would be over:

760,000 hard of hearing people

10,600 deafened people (those who become profoundly deaf either suddenly or progressively)

5,300 Deaf British Sign Language (BSL) users

The incidence of deafness increases sharply with age, so the older you are the more likely you are to have a hearing loss.

Estimated 75% of over 70s will have a hearing loss

Communication and access difficulties

Here we highlight some problems experienced by deaf people with communication and/or accessing information.

- · Not being able to access spoken material
- English as a second language
- · Difficulties with lipreading
- Difficulty in accessing BSL interpreters or other appropriate communication professional
- · Difficulty in accessing loop systems
- · Lack of awareness of others as to how to help

What can you do?

Taking 'positive' action is always better than trying to 'repair' communication breakdowns.

Maximising communication for deaf people

- Ask if they want to use a loop system
- Try to establish the person's preferred communication method
- If necessary book BSL interpreters, lipspeaker, notetaker etc well in advance
- Face the person
- Use clear speech, normal lip pattern, don't shout
- Use finger spelling
- Speak at ear level
- Repeat, rephrase
- Write things down
- Ensure there is no echo room with soft furnishings
- Quiet situation

You may also need to:

- Allow extra time
- Prepare an appropriate room
- Book the necessary communication support
- Take time to get the environment right
- Look at providing the equivalent of a ramp for wheelchair users

Hearing aids - benefits and limitations

Hearing aids come in many shapes and sizes (and colours!). The most common being the 'behind-the-ear aid'. Others include body worn aids which can be kept in a shirt/jacket pocket, an in-the-ear aid which fits snugly into the outer part of the ear canal (becoming more common), hearing aids attached to spectacles, radio aids etc.

Virtually all hearing aids (especially behind-the-ear aids) have 3 switches: O - off, M - microphone (on) and T – telecoil (loop). Some just have a button for the Loop option.

The T switch allows the user to use an Inductive Loop System, where only the sound from an external microphone is received by the hearing aid via magnetic signals transmitted through a wired 'loop' which can surround a table, room, theatre etc., thus, cutting out background noise etc.

Hearing Aids:

- enable some deaf people to understand speech more easily either on its own or with a Loop system
- are a miniature amplifying system
- do not restore 'normal' hearing
- benefits of hearing aids **depend** on the individual (i.e. type, degree of deafness)
- make all sounds louder
- take time to get used to
- are **not** suitable for all people
- some people have to re-learn sounds
- profoundly deaf people may derive **little** or **no** benefit from hearing aids

Some people may find hearing aids unsightly and/or the 'dawning' of old-age.

Just because a person is wearing a hearing aid - please do not assume they

can hear clearly.



Cochlear Implants

Technology is advancing and there are many developments in the area of 'aids to hearing' including cochlear implants, bone anchored hearing aids and middle ear implants.

A popular misconception is that an implant is a cure for deafness, this is not the case. A Cochlear Implant is a *surgically implanted device* which stimulates the nerve of hearing and is usually only offered to people who do not derive any benefit from conventional hearing aids.

Implants do not restore or 'give the gift of hearing', however, they do offer the chance to hear everyday sounds and sounds of speech. Sounds heard have to be learnt.



4. Deafblind / Dual Sensory Loss

What does it mean?

Statistics

Maximising communication and access

4. Deafblind/Dual sensory loss

What does it mean?

The generally accepted definition of deafblindness across Europe is:

'Persons are regarded as deafblind if they have a severe degree of combined visual and auditory impairment, resulting in problems with communication, information and mobility'.

"Breaking Through" Report, 1988

The terms dual sensory loss, dual sensory impairment and deafblind are used interchangeably.

There are two recognisably very distinct groups within deafblindness:

Congenitally deafblind

having been born with a dual sensory impairment or having developed it in early childhood.

Acquired deafblindness

having been born with vision and/or hearing and having lost one or both some time after childhood, normally in later life.

Person who is **born deaf** and later lose their sight Person who is **born blind** and later lose their hearing Person who **loses both** sight and hearing in later life

This group includes those who have Usher Syndrome. Usher Syndrome is an inherited condition which results in hearing loss and a progressive loss of vision from Retinitis Pigmentosa (RP). The hearing loss is congenital, and ranges from moderate to profound. RP can occur without hearing loss.

Remember

people may describe themselves differently, for example:

Deaf person with a visual impairment Dual sensory impaired Hard of hearing with a sight loss Blind with hearing impairment Etc...

Statistics

How many people in Scotland are deafblind?

There is no registration for deafblindness, therefore it is impossible to say exactly how many people in Scotland are deafblind.

Deafblind Scotland estimates there are 5,000 deafblind people in Scotland. Because of the effects of the ageing process, a large proportion of the numbers given are people over 65.

The number of people (mainly older people) in Scotland who experience some level of dual sensory loss: 25,000



Image from Deafblind Scotland



Communication and access difficulties

Here we highlight some problems experienced by deafblind people with communication and/or accessing information.

All of the above points raised under blind, partially sighted and deaf people plus:

- Not having access to guide/communicator service or communication support
- Lack of awareness of the possibility of dual sensory loss being present
- Lack of awareness of others as to how to help

What can you do?

Taking 'positive' action is always better than trying to 'repair' communication breakdowns.

Maximising communication for deafblind people

Follow all the guidelines for blind and deaf people and then additionally:

- Good lighting is essential
- Plain background
- Light on the person speaking and coming from behind the deafblind person
- Distance and positioning is important, check their preferred distance.
- Use a whiteboard, or paper with black felt tip pen
- Provide a guide/communicator to help deafblind person prepare for an appointment

You may also need to:

- Allow extra time
- Prepare an appropriate room
- Book the necessary communication support
- Arrange for the alternative formats to be provided
- Take time to get the environment right
- Look at providing the equivalent of a ramp for wheelchair users

Remember - what works for one deafblind person may not work for another - always check with the person.


5. Practical Communication

- Fingerspelling
- Points for good communication
- Guiding awareness
- Communication support services

Practical communication

Two-handed fingerspelling

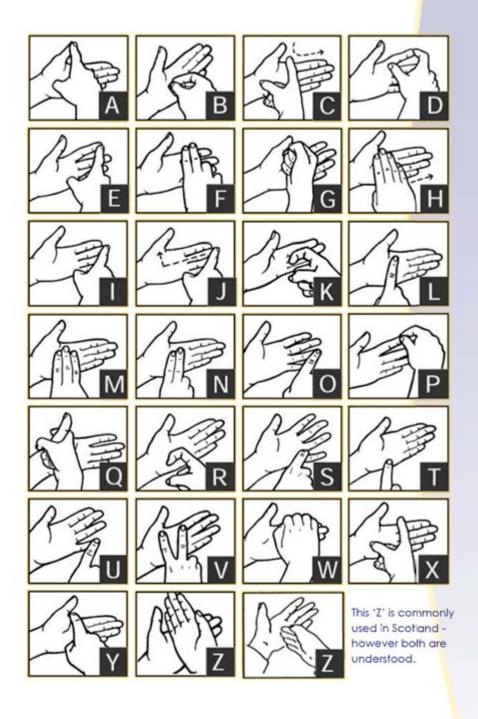
In general deaf people who use sign language use two-handed fingerspelling. Some hard of hearing/deafened people may use fingerspelling to initialise similar looking/sounding words (for example; 'c' for ceiling and 's' for selling)



Deafblind manual

Some deafblind people (including deaf people who become blind) rely on a 'tactile' form of the alphabet. Deafblind manual is based on the two-handed fingerspelling as above, but with the obvious difference of the letters being spelled onto the hands of the deafblind person.

Some of the letters are produced slightly different from the two-handed version (for example; 'p' is the pinching of the recipient's index finger so it is not confused with 'e').



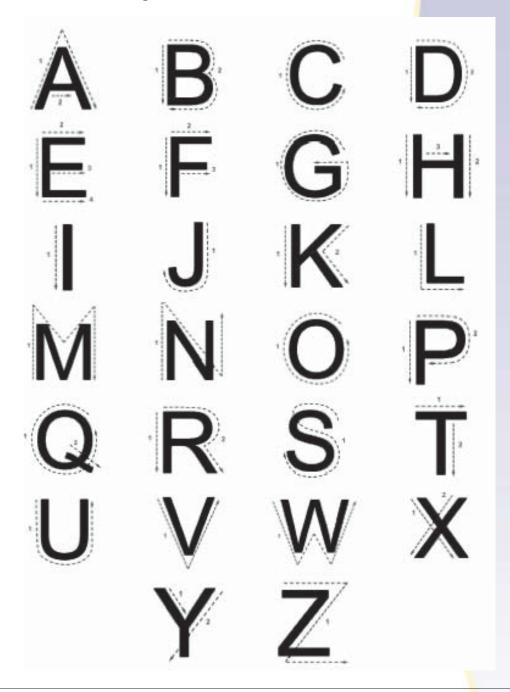
www.commtacs.co.uk

Block alphabet

Some deafblind people may not have learned either two-handed or deafblind manual and prefer to receive letters 'drawn' on the palm of the hand. These shapes resemble capital letters of the written alphabet. It is important to note that each letter has a number of strokes to 'draw' out the letter shape (for example the letter 'A' has 2-stokes and not three as you may expect - if it had, it may be confusable with 'H').

Using your forefinger trace BLOCK CAPITAL letters on the palm of the deafblind person's hand - each letter on top of the last.

Quick signs: Two taps on the palm for 'Yes' Rubbing out movement accros the palm for 'No' or for erasing an error.



Points for good communication



Keep your face in good light and face the person who's deaf. A light source will cast a shadow on your face making lip-reading difficult



Keep your face clear at all times. Hands, pens and untrimmed beards & moustaches also make lip-reading difficult. Masks or visors may hinder clear communication



Speak clearly. Do not exaggerate your mouth movements and do not shout, this distorts your lip-patterns



Cut out as much background noise as possible, e.g. close windows, doors, turn off radios etc. Hearing aids pick up and amplify all sounds. Remember, 'visual noise' has to be considered as well!



Use the most common form of words and do not change from one topic of conversation to another as this confuses a lip-reader



If you are not understood, try re-phrasing what you said or write it down



If another person joins the conversation, indicate to the deaf person who is now speaking by a hand gesture or a nod in the direction of the new speaker



It may also be useful to use some gestures when explaining things. Re member, gestures and normal facial expressions form part of good communication



Be aware that laminated notices/posters may be affected by glare from lighting



Printed material may need to be changed – type size, colour of paper



Contrasting colours to indicate furniture such as low tables, doorways etc assist visually impaired people in getting around



Remove any obstacles which may be a risk – waste/recycling bins for example



Ask the person!

Guiding awareness

There is no one correct way to guide a deafblind person. Each deafblind person experiences deafblindness in their own unique way, and this affects their mobility and guiding needs

Introduce yourself and ask the person if she/he needs assistance

You must always be just in front, the blind / deafblind person will follow

Offer them your elbow then keep your elbow at the side of your body - this will automatically mean you are in front


Don't look at their feet, look ahead

Take their hand and gently put it on the chair/door/cup

Never push them backwards into a chair, take their hand and gently put it on the back of the chair

A person born with a visual impairment may have undergone mobility training and be confident being guided

A person with acquired blindness/deafblindness may require different techniques (e.g. firmer hold)



Communication services

1 - British Sign Language/English Interpreter What do they do?

Interprets from one language to the other (usually simultaneously) e.g. English to British Sign Language (BSL) & BSL to English

Who would use them?

BSL users

Born or became deaf in early childhood

Sign language may be their main means to communication

2 - Electronic Notetaker / Speech to Text Reporter

What do they do?

Writes or types (conventional or palantype keyboard) almost verbatim. Palantype operator – 200 wpm

Who would use them?

Deafened or hard of hearing people

Became deaf after acquiring spoken language - spoken/written may be their main means to communication

3 - Lip Speaker

What do they do?

Repeats what is being said without voice (only lip movements), almost verbatim and with appropriate facial expressions and gestures

Who would use them?

Hard of hearing people

Born or became deaf (partially/severe) - spoken/written may be their main means to communication

4 - Communicator Guide with Deafblind People What do they do?

The tasks they carry out will vary, depending on the individual deafblind person, their level of residual hearing and vision and the communication and access skills they have acquired.

Who would use them?

Deafblind people with varying degrees of visual and hearing impairments (dual sensory loss).

6. Useful contacts

6. Useful contacts

Scottish Council on Deafness (SCoD)

Central Chambers Suite 62 93 Hope Street Glasgow G2 6LD

Tel: 0141 248 2474

Text: 0141 248 2477 and 1854

Fax: 0141 248 2479

www.scod.org.uk

Royal National Institute for Deaf People

Empire House 131 West Nile Street, Glasgow G1 2RX

0141 341 5330

www.actiononhearingloss.org.uk

Royal National Institute for Blind People

12-14 Hillside Crescent Edinburgh EH7 5EA Telephone 0131 652 3140 Fax 0131 652 3199

www.rnib.org.uk

Guide Dogs

24D Milton Road East Edinburgh EH14 2NJ

Telephone: 0141 248 5554 Fax: 0141 248 5565

www.guidedogs.org.uk

Deafblind Scotland

21 Alexandra Avenue Lenzie East Dunbartonshire G66 5BG

Tel: 0141 777 6111

Fax: 0141 775 3311

www.deafblindscotland.org.uk

Sense Scotland

43 Middlesex Street Kinning Park Glasgow G41 1EE

Tel: 0141 429 0294 Fax: 0141 429 0295 Text: 0141 418 7170

www.sensescotland.org.uk

Scottish Association of Sign Language Interpreters (SASLI)

Suite 404 – 408 Baltic Chambers 50 Wellington Street Glasgow G2 6HJ

Tel: 0141 248 8159 Fax: 0141 221 1693

www.sasli.org.uk

British Deaf Association

1st Floor, Central Chambers Suite 58 93 Hope Street Glasgow, G2 6LD

Tel: 0141 248 5554 Fax: 0141 248 5565

www.bda.org.uk

NHS Education for Scotland 4th floor Thistle House 91 Haymarket Terrace Edinburgh **EH12 5HD**

www.nes.scot.nhs.uk

tel: 0131 313 8000 fax: 0131 313 8001

